CLASSROOM MEDIA CARRELS

Privacy

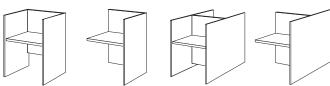
General Specifications

Worksurface: Worksurfaces are 1-1/4" thick, three ply engineered wood construction with .050" high pressure laminate top and a phenolic backer sheet. The front edge is banded with 3mm PVC. Tops are attached to the side and back panels with (3) steel "Z" brackets. Worksurface includes a wire management grommet.

End and Intermediate Panels: End and intermediate panels are 1" thick thermally fused laminate. All exposed edges are banded with 3 mm PVC. Double faced study carrels share a common back panel. Panels may also be specified at 32"H. Panels have embedded threaded metal inserts to accept machine threaded connecting hardware for metal-to-metal fastener contact. Each panel is equipped with an adjustable glide(s). Post and panel models include 14-gauge powder coated steel tubing with adjustable glides.

The standard worksurface height is 29". Adjustable height may be specified. Carrels are designed modularly and may be disassembled and reconfigured. Adder units are similar to initial units but substitute one intermediate panel for two end panels.

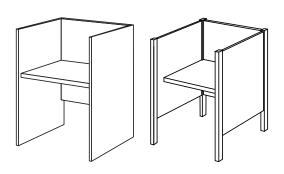


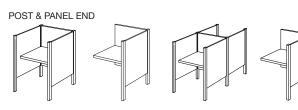


Single-Face Starter Single-Face Adder Dual-Face Starter

Dual-Face Adder

Panel End Classroom Media Stations					
MODEL	DESCRIPTION	Wt.	LIST PRICE		
	Single-F	ace 24"l	D Carrels		
T31-2436SSC	23-3/4"D x 36-1/2"W x 48"H, Starter	190	\$1,151		
T31-2436SSCA	23-3/4"D x 35-1/2"W x 48"H, Adder	141	\$937		
T31-2448SSC	23-3/4"D x 48-1/2"W x 48"H, Starter	223	\$1,220		
T31-2448SSCA	23-3/4"D x 47-1/2"W x 48"H, Adder	174	\$1,013		
	Dual-F	ace 24"	D Carrels		
T31-2436DSC	45-13/16"D x 36-1/2"W x 48"H, Starter	323	\$1,868		
T31-2436DSCA	45-13/16"D x 35-1/2"W x 48"H, Adder	224	\$1,523		
T31-2448DSC	45-13/16"D x 48-1/2"W x 48"H, Starter	369	\$2,007		
T31-2448DSCA	45-13/16"D x 47-1/2"W x 48"H, Adder	270	\$1,664		
	Single-F	ace 30"	D Carrels		
T31-3036SSC	29-3/4"D x 36-1/2"W x 48"H, Starter	200	\$1,224		
T31-3036SSCA	29-3/4"D x 35-1/2"W x 48"H, Adder	151	\$996		
T31-3048SSC	29-3/4"D x 48-1/2"W x 48"H, Starter	233	\$1,299		
T31-3048SSCA	29-3/4"D x 47-1/2"W x 48"H, Adder	184	\$1,075		
	Dual-F	ace 30"	D Carrels		
T31-3036DSC	57-13/16"D x 36-1/2"W x 48"H, Starter	343	\$1,986		
T31-3036DSCA	57-13/16"D x 35-1/2"W x 48"H, Adder	244	\$1,620		
T31-3048DSC	57-13/16"D x 48-1/2"W x 48"H, Starter	389	\$2,134		
T31-3048DSCA	57-13/16"D x 47-1/2"W x 48"H, Adder	290	\$1,769		





Single-Face Starter Single-Face Adder Dual-Face Starter Dual-Face Adder

	Post and Panel End Classroom	Media S	Stations
MODEL	DESCRIPTION		List Price
	Single-Fa	ice 24"D	Carrels
TPP31-2436SSC	24-3/4""D x 37"W x 48-1/8"H, Starter	103	\$1,614
TPP31-2436SSCA	24-3/4""D x 35-3/4"W x 48-1/8"H, Adder	79	\$1,151
TPP31-2448SSC	24-3/4""D x 49"W x 48-1/8"H, Starter	124	\$1,682
TPP31-2448SSCA	24-3/4""D x 47-3/4"W x 48-1/8"H, Adder	99	\$1,219
Dual-Face 24"D Carrels			
TPP31-2436DSC	48"D x 37"W x 48-1/8"H, Starter	180	\$2,669
TPP31-2436DSCA	48"D x 35-3/4"W x 48-1/8"H, Adder	133	\$1,925
TPP31-2448DSCA	48"D x 47-3/4"W x 48-1/8"H, Adder	167	\$1,991
	Single-Fa	ice 30"D	Carrels
TPP31-3036SSC	30-3/4"D x 37"W x 48-1/8"H, Starter	113	\$1,717
TPP31-3048SSC	30-3/4"D x 49"W x 48-1/8"H, Starter	134	\$1,789
TPP31-3048SSCA	30-3/4"D x 47-3/4"W x 48-1/8"H, Adder	109	\$1,298
	Dual-Fa	ice 30"D	Carrels
TPP31-3036DSC	60"D x 37"W x 48-1/8"H, Starter	200	\$2,838
TPP31-3036DSCA	60"D x 35-3/4"W x 48-1/8"H, Adder	153	\$2,044
TPP31-3048DSC	60"D x 49"W x 48-1/8"H, Starter	234	\$2,986
TPP31-3048DSCA	60"D x 47-3/4"W x 48-1/8"H, Adder	187	\$2,118

		Set Up Charges and Upcharges for Non-Standard and Custom Finishes
Model Number	Description	List Price
Custom Finish	Upcharge for custom stain finish	\$640
Non-Standard Stain	Upcharge for non-standard stains already matched	\$283
Sprayon Finish Required to order: Model # including:	Upcharge, per color, per order, for Sprayon finish	\$329

- HPL and Melamine selections
- powder coat selection (if applicable)

Prices and specifications subject to change without notice

P-CLASSROOMMEDIACARRELS-240114