





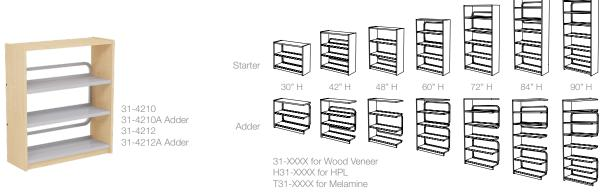
12.5"D x 37"W x 72"H

24"D x 37"W x 48"H

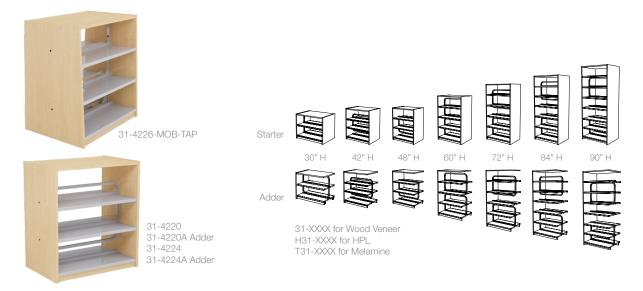
31-7212 31-4824

31 SERIES STATEMENT OF LINE

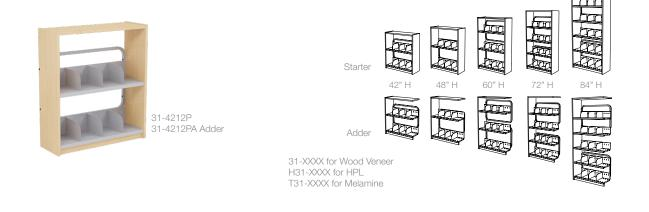
31-Series Single Faced Units



31-Series Double Faced Units



31-Series Picture Book Single Faced Units

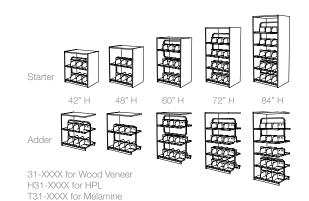




31 SERIES STATEMENT OF LINE

31-Series Picture Book Double Faced Units





Examples of 31 Series Units





31-6012

31 - 4224 +

S321-10SH-MM



31-4212+

S321-10SH-MM *Steel multimedia 31-4212



31-4212A



31-7212 + (4) S21-SH-MAG Steel Magazine*

*Magazine & Multimedia shelves are sold and added separately.

Mobile Unit Construction

31-4212P



Mobile Standard Units: 42" H, 48" H Mobile Magazine Display Units: 42" H, 48" H Mobile Picture Book Display Units: 42"H, 48" H * Applies to Double Faced Units only * Maximum load capacity 800lbs.



Mobile toe assembly:

31-4224 + (4) S21-SH-MAG Steel Magazine*

A steel chassis is fit to the inside of the toe assembly. Casters are bolted to the chassis with 1/4"-20 bolts and nylon insert lock nuts and the entire assembly is attached to the end panel. The steel chassis provides formed flanges under the toe and end panels for extra support. Casters are 2" diameter, non-locking. The mobile bookcase sits 1/2" off the floor.



31 SERIE CONSTRUCTION

Wood Veneer Surfaces

Frame: 1" square 18-gauge steel tubing. Bolts to end and intermediate panels.

End and intermediate panels: veneer core; veneer faces; wood banding.



Top: particle board core;

Top: veneer core: veneer

Locking cam fasteners lock the top and sides into place.

Adjustable shelves: 18-gauge steel with 1-1/4" deep triple bent

edge and a 1-1/4" tall bookstop lip.

Toe Plates: veneer core; veneer face; attached to panels using 14-gauge steel brackets.

High-Pressure Laminate Surfaces

Frame: 1" square 18-gauge steel tubing. Bolts to end and intermediate panels.

End and intermediate panels: particle board core; high-pressure laminate on both faces; PVC banding.

Top: particle board core, high-pressure laminate faces; PVC banding.



Locking cam fasteners lock the top and sides into place.

Adjustable shelves:

18-gauge steel with 1-1/4" deep triple bent edge and a 1-1/4" tall bookstop lip.

Toe Plates: particle board core; high

pressure laminate face: attached to panels using 14-gauge steel brackets.

Melamine Surfaces

Back: 1" square 18-gauge steel tubing melamine faces; PVC banding. bolts to end and intermediate panels.

End and intermediate panels: particle board core melamine faces; PVC banding.



Locking cam fasteners lock the top and sides into place.

Adjustable shelves: 18-gauge steel with 1-1/4" deep triple bent edge and a 1-1/4" tall bookstop lip.

Toe Plates: particle board core; melamine face; attached to panels using 14-gauge steel brackets.

Design Line End Panels

				Ŵ
Bookmark	Charleston	Lexington	Malibu	Puzzle
Definitions	Heritage	Metro	Twist	

Starter Adder Construction

Starter and adder units allow you to create a long run of shelving. Initial starter unit comes with two finished end panels or designer end panels. When adding to a run, removal of one end panel is required to finish the end of a run with a finished endpanel or designer panel.



Finish Options






Powder Coat Steel Magazine* Shown with I am Wow Laminate Accent Panel

*Magazine Shelves are sold and added separately.



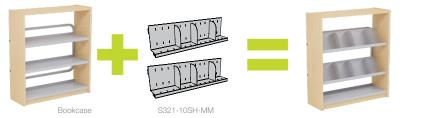
31 SERIES OPTIONS

How To Order a Bookcase with Magazine Shelves



- Order your 31-Series 1. Bookcase
- 2 Order the Number of Magazine Shelves you need
- 3 Arrange and Space your Bookcase Shelves and Install your Magazine Shelves (you may need to remove a shelf).

How To Order a Bookcase with Multimedia Shelves



- Order your 31-Series 1. Bookcase.
- Order the Number of 2. **Multimedia Shelves** you need.
- 3. **Remove Bookcase** Shelves and Install your Multimedia Shelves.

Additional Options

Steel Options

- SB321-10SH
- SB321-12SH
- S321-12SH-MAG
- S321-10SH-PB
- S321-12SH-PB
- S321-10SH-PB-DIV
- S321-12SH-PB-DIV
- 10"D Flat Steel Bookcase Shelf
- 12" Steel Magazine Shelf

- S321-10SH-MM
- S321-12SH-MM
- S321-10SH-MM-DIV
- S321-12SH-MM-DIV
- S321-12SH-BB
- 12" Steel MM Divider Standard Steel Browser Bins Shelf

10" Steel MM Divider

10" Steel Multi-media Shelf

12" Steel Multi-media Shelf

- 10"L x 4"H Sliding Book Support for Steel Shelves
- 31-LK
- Adjustable Glides (set of 2) (2 Glides are required for each vertical panel)

To Order Finishes

Select Finishes

- Select Wood Finish, HPL or Melamine
- Select Powder Coat

Finishes can be found at: mediatechnologies.com/resources/finishes



892 Industrial Park Drive Shelby, MI 49455 P: 231.861.2194 F: 231.861.6678 www.mediatechnologies.com sales@mediatechnologies.com 31series_cs_230123



- 12"D Flat Steel Bookcase Shelf
- 10" Steel Picture Book Shelf
- 12" Steel Picture Book Shelf
- 10" Steel Picture Book Divider
- 12" Steel Picture Book Divider

• 21-BS10