



mediatechnologies is not the largest furniture manufacturer in Michigan but we are the self-proclaimed coolest. We have been making amazing wood products along the beautiful lakeshore of Lake Michigan since 1984. Ok, we started with electric guitars, but we've been Rockin' Furniture since 1989.

Our mediatechnologies brand of K-12 and public library furniture has earned the reputation of being "30-year furniture" (which means it lasts for a long time). Our strength lies in finding unique solutions to our customers' furniture needs because we have a rare and special talent… we actually listen to our customers.

We are excited to be able to share this talent with you as a partner.

We welcome you to join us on our journey of awesomeness!

mediatechnologies® has been hard at work developing high quality, versatile and beautiful furniture for your project needs. Create a Commons, Café or Classroom. Choose pieces to enhance your Makerspace, Media Space or Esports Arena.

QUICK GUIDE

Seating
Privacy
Tables
Tables & Desks
Display
Tech Carts & Lecterns
Bookcases
Storage







Kitspiration! Product combo solutions to fit every function








Cabana pg. 39



Downtown/Shirley pg. 83









Indy - Nomad Desk and Tech Party pg. 126



Engage with Dreamer Cart Kit pg. 156







hairs & stoo

Arc

Chosen for maximum comfort, versatility, durability, quality, and value, Arc can be specified in a broad spectrum of interchangeable materials and finishes for maximum design creativity, functionality, and ease of maintenance.

- Available in all polypropylene, veneer, or upholstered seat/back
- Powder coated steel frame available in many colors
- Non-marring nylon glides standard, steel glides optional
- 4-Leg Chair, Task Chair, Sled-Base, Counter and Cafe Stools
- Arm or armless
- Meets or exceeds ANSI/BIFMA
- Seat Heights: 18", 25", 28"
- Task Chair Seat Height adjusts 4.5"



4-Leg Chair

ARC-N55F43

Swivel Task Chair ARC-G55D42DP



ARC-N55E43



4-Leg Chair ARC-N55F43P



Café Stool ARC-S55F42DWBH

Smile

The whimsical design of these chairs and stools provide comfort and a smile! The indestructibleness is perfect for spaces that need heavy duty, such as cafeterias.

- Available in a rainbow of polypropylene colors
- Powder coated steel frame in many colors
- Non-marring nylon glides standard, steel glides optional
- Stacks 4 high on a dolly, 4 high on the floor
- Meets or exceeds ANSI/BIFMA
- Seat Heights: 18", 24", 30"











Bola

Imitation is the highest form of flattery, but Bola's signature design remains unmatched and offers simple, classic comfort in upholstery or the fun attitude of colorful polypropylene. Arm and armless chairs in fixed back styles.

- Textured thermoplastic seat and back
- Upholstered seat and back
- Powder coated steel frame
- Non-marring colorful nylon molded Ball or Formal Glides available in coordinating colors
- 4-Leg Chair, Stool
- Stacks 4 high on a dolly, 4 high on the floor
- Arms available, arm inserts available in standard colors. (on adult size only)
- Meets or exceeds ANSI/BIFMA
- Seat Heights: 13", 15", 17"
- * Upholstery adds 1" to seat height





Bola Junior Stool BOL-R45513 Stacks 5 high



Bola Junior Upholstered Stool BOL-R45501 Stacks 4 high



Stackable!

Armless Chair & Stools only

* Stacks 4 High



Multi-purpose tables available in varying heights.



Bola Teen 15" BOL-R45015





FORMAL GLIDES

- Nylon Formal GlidesCoordinate to polypropylene shell



BALL GLIDES

- Nylon Ball Glides Coordinate to polypropylene shell Available in contrasting colors





Bola Chair 17" with arms Match arm inserts to chair and glides, or Mix&Match! BOL-R44103



Armless Chair HAN001

Hannah

A modern classic that transcends time and brings 20 years of success! The Hannah is the ideal ANYSPACE Chair because it's perfect for the classroom, media center, office, and more!

- Polypropylene shell in many colors
- Powder coated steel frame
- Color-branding available
- Non-marring nylon glides standard, steel glides available
- 4-Leg Chair, 4-Leg Mobile Chair, Counter and Cafe Stool
- HAN001 and HAN005 Chair is stacking. Stacks 10 high on the floor, stacks 16 on storage cart
- Task Chair, Task Stool standard is mobile, bell-glides available
- Upholstered seat available. Cushion adds 1" to seat height (can be field installed and replaced)
- Arm or armless
- Meets or exceeds ANSI/BIFMA standards
- Seat Heights: 18", 24", 30"
 - * Upholstery adds 1" to seat height
 - * Task Seat adjusts 4.5"



Armless Chair only





Cafe Stool w/backpack storage HAN506



HAN101





Counter Stool HAN008 + HAN600A

Hannah Task Go to the head of the class with the Hannah Task Chair & Stool! The Hannah Task delivers versatility and Pocket-Posture Comfort. Swivel-Tilt Task is available with thermoplastic seat and back and with/without arms. For added soft comfort, an upholstered seat pad is also available. Foot-ring of stool is adjustable height too!

5-Position Chair Sit in the traditional way. Sit reverse to the

Swivel-Tilt Task Chair

HAN007

traditional way. Sit sideways (either way) and the rolled waterfall design allows back to serve double duty as an arm-rest. Support your perch on the rolled waterfall back (not suggested for caster models)

Swivel-Tilt Task Chair

HAN107

Swivel-Tilt Task Stool

Foot-ring is height adjustable HAN009 + HAN600A





Shelby, Cantilever, 18" H SCC-18-NG-809

Shelby

The Shelby classroom chair is versitile. With multiple glide options, the interchangeability makes for a chair that fits well in many environments. Smooth round flexing back allows for an easy place to grab while a unique, tamper-proof fastener hides connection points under the seat. This chair is built to last for years.

- 4-post leg, mobile, cantilever base options
- Armless, textured, polypropylene shell
- Powder coated steel tube frame
- Non-marring nylon glides standard, steel and felt glides available

-FG

- Glides and casters are interchangeable
- Available in 16 thermoplastics
- Available in 19 powder coats (-809 Silver is standard)
- Seat Heights: 16", 18", 24", 30"



-NG



Shelby, 4-Leg Stacker, 16"H SC4-16-NG-809



Shelby, 4-Leg Stacker, 18"H SC4-18-NG-809



R00005

Shelby, 4-Leg Stacker, 18"H with casters SC4-18-4C-809




Shelby, 4-Leg Counter Stool SCS-24-NG-809



Shelby, 4-Leg Cafe Stool SCS-30-NG-809





Counter Stool RMS2-30L

Romak

This multipurpose chair and stool is perfect for your Cafeteria and Commons! Sleek and stackable, Romak allows versatility without sacrificing design.

- 7-Ply veneer shell available in HPL, veneer, and sprayon finishes
- Powder coated steel frame
- Non-marring rubber boot glides on chair
- 4-Leg Chair is stacking. Stacks 4 high on dolly, stacks 4 high on floor
- Non-marring ABS plastic glides on stool
- Meets or exceeds ANSI/BIFMA standards
- Seat Heights: 16", 18", 24", 30"

Handle cut-out







4-Leg Chair

RM-18L







- · Same high pressure laminate applied to front and back surfaces
- Edges will be natural ply
- See Seating+ Laminates



TWO-TONE HPL

- Choose one laminate for the front of the seat and another for the back of the seat
- · Edges will be natural veneer plywood
- Upcharge is per chair



- · Oak or maple finishes front and back
- Edges will match finish

DALOGO!



- Custom options available to brand your organization
- · Set up charge required



SPRAYON

- Applied to veneer surfaces only. Sprayon finishes are durable lacquer colors.
- Edges sprayed to match
- · Set up charge required



Bella

Bella chairs are ideal for cafes, cafeterias, dining hall areas... anyspace elegant, durable seating is needed.

- Contoured 7-Ply veneer shell available in HPL, veneer, and sprayon finishes
- Powder coated steel frame
- Non-stacking
- Non-marring ABS glides
- Upholstered seat pad available
- Seat Heights: 18.5", 25", 31"







HPL

- Same high pressure laminate applied to front and back surfaces
- Edges will be natural ply
- See Seating+ Laminates



TWO-TONE HPL

- Choose one laminate for the front of the seat and another for the back of the seat
- Edges will be natural veneer plywood




VENEER

- Oak or maple veneer front and back surfaces
- Oak and maple finishes Edges will match finish



SPRAYON

- Applied to veneer surfaces only. Sprayon finishes are durable lacquer colors.
- Edges sprayed to match
- Set up charge required



Platform

Strong, clean lines and a striking combination of natural 1" baltic birch and industrial square steel tubing materials gives this chair a beauty like no other.

- Back available in HPL only
- Upholstered seat
- Powder coated steel frame
- Non-stacking
- Metal glide
- 4-Leg Chair, Cafe Stool
- Seat Heights: 19", 31"



Designed to lighten up this beauty, our chair and stool back bracket features strength and clean lines.





Heritage Heritage rocking chairs are perfect for a cozy feel in

maximum comfort and support.

• Solid oak construction available in veneer and sprayon finishes

anyspace. Classic solid oak, steam bent strips create

• Seat Heights: 12",16"

Rock it out with a Sprayon finish!



Dotti Stool

Dotti is perfect for flexible, busy settings. A simple lightweight design makes Dotti a perfect fit. With a contoured rubber base, Dotti is designed to encourage movement that engages your core (and your focus!) all day long.

- Upholstered seat
- White base
- Embedded grab handle, light weight, and easy to carry
- Contoured black rubber bottom
- Seat DIA: 12"
- Seat Heights: 16", 18"



Dotti-18



Push Pop

Push-Pop Stools' retro designs add whimsy and durability to Cafeterias, Commons and Media Spaces.

- Upholstered Seat
- Powder coated steel base (18" in diameter)
- Base includes non-marring plastic glides
- Seat Diameter: 15"
 - * Overall Diameter: 19" with footring
- Seat Heights: 17", 20", 25", 30"







PP-30-FR







Toadstool

Toad Stools when geometric shapes aren't enough to capture a child's imagination. Perfect for Cafeterias, Commons and Media Spaces.

- Upholstered Seat
- Powder coated steel base (18" in diameter)
- Fixed base available
- Seat Diameter: 15"
 - * Overall Diameter: 19" with footring
- Seat Heights: 20", 25", 30"

Carlo

Carlo's twisted steel frame breaks the straight frame mold for higher design without sacrificing the durability, affordability. The wood top allows for use in utility spaces.

- Available with upholstered, HPL, oak or maple, and Sprayon finishes
- Frame is powder coated steel
- Non-marring, leveling glides
- Mobile version available, 18" height only
- Seat Diameter: 15"
- Seat Heights: 16", 18", 25", 31"











Rojon

RoJon, mobile personal storage seat. Rugged and durable, ideal for school environments. Storage area suitable for backpack, purse or messenger bag.

- Available in HPL, with PVC edges
- Mobile
- Tablet arm available
- Tablet arm is powder coated steel
- Tablet Height: 29"
- Seat Height: 18"







Forum Bench

Designed by Timothy deFiebre, Forum brings a clean edge and luxurious combination of materials to classic executive environments. Of course, its pure, modern lines are equally at home in remote offices, lounges and spas.

- Fully upholstered cushion
- Powder coated steel frame
- Non-marring plastic glides available
- Depths: 20", 24"
- Widths: 20", 24", 48", 60"Seat Height: 17.675"





Rocky

Sturdy, industrial-chic steel frame with a rugged wood seat. Rocky is ready to take on anything, anytime, anywhere.

- Available with upholstered seat cushion or wood seat
- Frame is powder coated steel
- Adjustable nylon glides
- Widths: 48", 60"
- Seat Height: 18"

Bola Bench

An extension of the Bola family, with a fully upholstered seat and robust HPL base, this bench is perfect for waiting areas, media spaces, corridors and common areas.

- Powder coated steel legs
- Available with non-marring nylon formal glides or Bola Ball glides
- Depth: 20"
- Widths: 48", 60"
- Seat Height: 18"H



Gizmo

Gizmo's charming a-frame base is comfortable in anyspace design.

• Available with upholstered seat cushion or wood seat

• Frame is powder coated steel

• Adjustable non-marring nylon glides

Depths: 18"Widths: 48", 60"Seat Height: 18"





Groot

Be rooted in your space, from locker rooms to the classroom, Groot is anchored to withstand anything.

Solid wood top

• Powder coated steel columns

• Depths: 12", 16"

• Widths: 48", 60"

• Seat Height: 18"

* Customer to provide floor anchors.






Drift Bench

Drift Bench is mobile, comfortable and available with two storage base options.

- Base available in HPL or TFL
- Single and Double faced units available
- Tote storage or open storage compartments
- Upholstered seat cushion
- Swivel casters are standard.
- Widths: 42", 56" • Seat Height: 18"







Toto Totes

Available in 10 colors plus translucent, used with tote rails or inside cubbies, Toto Totes are a fun way to get organized!

- Available in 3" and 6" depths
- Color coordinate with our TFL, HPL, Polypropylene, powder coat and PVC



Totes are available in 10 colors plus Translucent:



benches

Bookstack Seat

Combined book storage and seating for the perfect reading nook!

- Upholstered seat cushion
- Base available in HPL, TFL, veneer and sprayon
- Picture book base option
- Depths: 12", 16"Widths: 24", 37"Seat Height: 18"
- * Mobile option available for 37"W units only.



21-1816PBS

21-1816BS * Shown with 6" Toto Totes





NB-361606 Depth: 16" Width: 36" Height: 6" NB-481610 Depth: 16" Width: 48" Height: 10" NB-601614 Depth: 16" Width: 60" Height: 14" NB-721818 Depth: 18" Width: 72" Height: 18"

*Hidden Handle for ease of mobility without sacrificing esthetics - concealed full width channel

Nessie

An efficient, alternative soft seating solution for the classroom, corridor, media center and third space areas. No more sacrificing density for high traffic areas. The nesting capability allows for easy storage when not in use. Four heights allows for greater comfort — regardless of age. Nessie offers a wide variety of high-performance polyurethan, PVC-free, clean vinyl and more combinations to support school branding, way-finding and easy care and maintenance.

Fully upholstered


Plastic dome glides

Overall Depth: 18"Overall Width: 72"

• Seat Heights: 6", 10", 14", 18"









Round DUO-00360TUS-18 30", 36"

Duo Ottoman

Use to create unique interactive environments/ configurations with other Duo components. All Duo Ottoman models have integrated open storage areas.

- Fully upholstered seat cushion
- Base available in HPL and oak or maple
- Legs are powder coated steel with adjustable black glides
- Heights: 18", 25"



Square DUO-36360TUS-18 30", 36"



Rectangle DUO-2442OTUS-18 24" X 42"

Duo Connector

Duo Connector Stools are unique seating components designed to connect Duo Lounge, Duo Café Counter and Duo connector Stools in continuous seating groups.

- Fully upholstered seat cushion
- Base available in HPL and oak or maple veneer
- Available open or closed
- Legs are powder coated steel with adjustable black glides
- Depth: 24"
- Widths: 18", 20" (45°), 24", 35" (90°), 36" (45°), 52" (90°)
- Seat Heights: 18", 25"





Power it up!

Power/Connectivity* Available on Closed Units only

- 2 Power / 1 Dual USB / 1 Open port
- White and black face plate available
- 72" and 120" cords available



Square Open & Closed



DUC-2424-USO-18



DUC-2424-USC-18

Rectangle Open & Closed





DUC-2418-USC-18 DUC-2418-USO-18





45° Closed, Curved and Flat Back



IC-2420-LISCER45-18

45° Open, Curved Back



DUC-2420-USCR45-18 DUC-2420-USCFR45-18 DUC-2436-USOR45-18

90° Open and Closed





DUC-2435-USCR90-18 DUC-2452-USOR90-18



















SFATING



FTC-30 Curved

Full Time Ottoman

Full Time ottomans are a wonderful addition to your space! With a multitude of shapes, sizes the configurations are endless.

- Fully upholstered
- Available with casters, wood legs, steel post, Duo leg, and Jr. Glides
- Seat Heights: 16", 18"

Available Shapes



Round 20", 30", 36", 51"



FTC-30

30° curve 54" radius, 24" return



Crescent

20", 30", 36", 51"



FTC-60

60° curve 54" radius, 24" return



Half Round

24" x 48"



Pentagon

18" Returns 30" x 28" 24" Returns 40" x 38"



Rectangle

18" x 36" 24" x 36" 24" x 48"



Square

24" x 24" 36" x 36" 40" x 40"

Power it up!

- Duet Power
- 1 Power/ 1 Dual USB (2 amps each) Available in White, Black and Silver Powder Coat
- 72" and 120" cords available



ADUF-1P2U-72-S

Full Time Series Options

Add the following suffix to the model number...

- -4C for four casters
- -5C for five casters (pentagon, round, crescent)
- -4W for 4 wood legs
- -5W for five wood legs (pentagon, round, crescent)

For Junior sizes add "J" before size, example: FTCJ-30





Wood leg



Steel Post leg



Duo leg



Jr. Glides 16" H



Tri-Star Kit Products

- (1) Full Time Ottable FTRT-C1824-4S
- (3) Full Time Halfback FTCBV2-60-5S
- (1) Tri-Star Rockford Table RF-C3737TRS (recommended for use with Full Time Halfback Grouping).
- (2) Full Time Halfround FTHD-48-5S
- (1) Orbit Pick Table O27-C4042PICK-29
- (2) Forum Side Gig Table FRM-C1420E-26

Kit Footprint as Shown: 10'6 x 10'11"

Full Time Quarterback

Part of our Fulltime lounge collection, the Quarterback lounge seat offers a modern, generous seat with a convenient armrest to allow teachers ultimate visibility without sacrificing comfort. Designed specifically for Education, this seating solution can easily adapt to any space - student commons, corridors, lounges, breakouts, libraries, and/or media centers.

- Fully upholstered seat and back
- Steel post legs, Duo legs, casters, wood legs and Jr. glides available
- Seat Heights: 18", Junior 16"



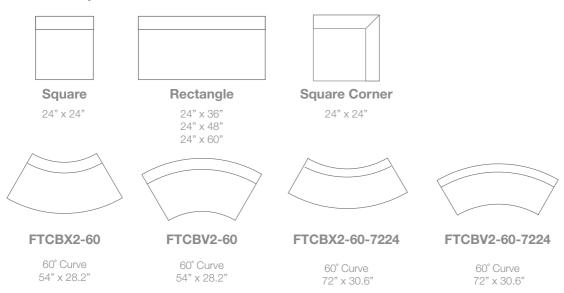
Full Time Halfback

Who wouldn't want the luxury of an ottoman with a back?! Mix and match with Full Time ottomans and Full Time ottables to create a unique seating experience.

- Fully upholstered seat and back
- Legs are powder coated steel with leveling glides
- Steel legs are standard
- Casters, wood legs and Jr. glides available
- Available widths: 24", 60"
- Available in 60° curves (convex and concave)
- Seat Heights: 18", Junior 16"



Available Shapes





(4) Square corners FTSB2C-2424-4D

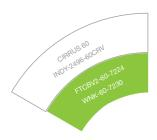


(2) Square corners FTSB2C-2424 -4D (1) Rectangle FTRB2C-2460-4D



Full Time Kitspiration






See www.mediatechnologies.com for Curved Seating Compatability Diagram.




Products

- (4) Forum Side Gig FRM-C0018-26(4) Full Time Ottoman FTS-2424-4S(4) Full Time Halfback FTRB2-2436-4S

Kit Footprint as Shown: 8'7" X 9'4"











Engage

One arm, two arms, no arms... wheels?! Engage seating provides the versatility of a single chair with configuration options to create interesting layouts within your space.

- Fully upholstered seat and back
- Powder coated steel legs are standard
- Optional Wood and Casters available
- Seat Height: 18"



Handle is standard when unit is ordered with Casters or Rocker base.

Power it up!

- Duet Power
- 1 Power/ 1 Dual USB (2 amps each) Available in White, Black and Silver Powder Coat
- 72" and 120" cords available



Right Arm: ENR-2829-4S Left Arm: ENL-2829-4S



EN-3029-4S



ADUF-1P2U-72-S

Options

Add the following suffix to the model number...

- -4C for four casters
- -4W for 4 wood legs
- -2W for 2 wood, 2 casters
- -4S for steel post legs
- -2S for 2 steel post, 2 casters
- -4D for duo legs
- -2D 2 duo, 2 casters
- -RB for rocker base (on select models)



Wood leg



Steel Post leg



Duo leg



Caster





Rocker Base Available on ENA-2529 and EN-3029 Add a tablet arm too!



Right Tablet: ENATR-2529-4S Left Tablet: ENATL-2529-4S



ENA-4829-4S



Right Arm: ENR-5129-4S Left Arm: ENL-5129-4S



EN-5329-4S







Engage Jr.

Engage Jr's! Lots of folks wanted Engage Seats for the shorter clientele. Here they are - great lounge seating - just a bit shorter.

• Fully upholstered seat and back

• Black plastic glides are standard

• Seat Height: 16"















Wink

Wink's comfort and versatility allows use as a stand alone or with other Winks to create a cozy group area for young readers. Pair with Indy tables for an interactive study area.

- Available in curved, straight and multi-faceted
- Fully upholstered seat and back
- Self-leveling glides
- Overall Depth: 30"
- Seat Depth: 20"
- Curved and MFD Widths: 37.3", 72"
- Straight Widths: 30", 60"
- Seat Height: 18"







Wink Kitspiration



Media Sharing Theater Products

- (2) Wink Straights WNK-6030
- (2) Wink Curved WNK-60-7230
- (4) Forum Work Tables FRM-C68F1520
- (2) Indy IN-C2460L-36
- (2) Indy IN-C2496-60MFD-36
- (1) Crayon Table CY-C4230LD-29
- (10) Hannah Stools HAN008
- (1) Stowaway Tech Cart PCR1842-MB-TT

Kit Footprint as Shown: 13.2'D X 22.92'W

soft seating

Wink MFD is a 60-degree angle seat that is not a continuous curve, but faceted. It is designed on a 72" radius, just like it's curved "sister". They can be used interchangeably.





Power it up!

Power/Connectivity*

Available on flat surfaces of base

- Duet Power
- 1 Power/ 1 Dual USB (2 amps each) Available in White, Black and Silver Powder Coat
- 72" and 120" cords available



ADUF-1F2U-12-3



- (1) Orbit Round Table O22-C0036-29
- (2) Full Time Round Ottomans FTD-20-5C
- (3) Hannah Stools HAN008
- (1) Indy IN-C2496-60MFD-36

Kit Footprint as Shown: 10.9' D X 10.4' W



Cabana Face2Face Products

- (2) Wink WNK-3030
- (1) Orbit Square Table O22-C3030-29
- (1) Cabana CAB-C3884L

Kit Footprint as Shown: 3.2' D X 7' W



Shroom

Cool and comfortable, Shroom Stool is perfect for any children's learning space. It makes the space inviting and is built to stand up to the fungi hunters that will claim them.

- Fully upholstered cap and stem
- Wood base, fitted with Non-marring plastic glides
- Seat DIA: 24"
- Seat Height: 17"





Muffin Top

Muffin Top, the perfect friendly, stool for users that are "built a little bit closer to the ground".

- Fully upholstered
- Base is fitted with non-marring plastic glides
- Seat DIA: 24"
- Seat Height: 6"



Fred's contoured shape fits like a glove, and so does the removable fabric for easy cleaning.

- Fully upholstered
- High-density foam interior
- 3MM black coil zipper
- Seat heights: 18", 19"

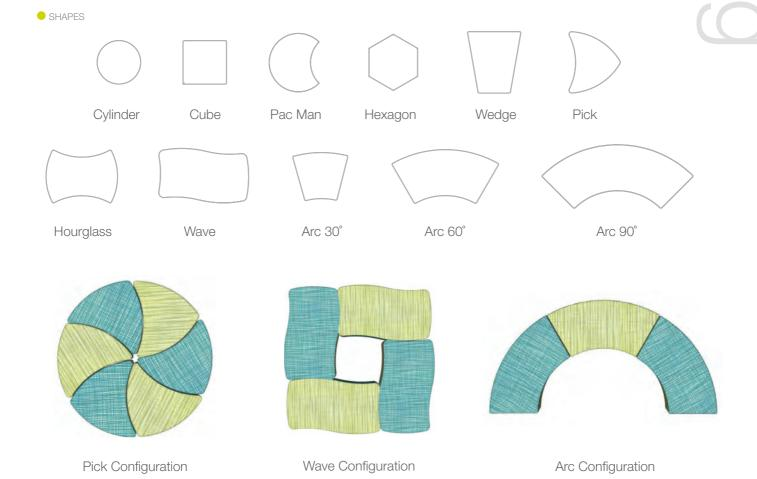


Jumbles

Jumbles are great for spaces that require flexibility. Available in a multitude of shapes and configurations to fit any need!

- Shapes available: Cylinder, Cube, Crescent, Pac Man, Hexagon, Arc, Hourglass, Pick Wave & Wedge
- Foam interior structure with a wood base
- Glides for hardwood flooring
- Heights available: 15", 18.5"





Blox

Fun for any space! Great in clusters and as an alternative to boring stationary chairs. Fully upholstered Blox in multiple heights allow you to create the perfect space.

- Fully upholstered
- High-density foam interior
- 3MM black coil zipper
- Seat Heights: 2"*, 3"*, 6", 9", 14", 17"
- * 2" only available in QBLOX, CBLOX, CBLOX-2 is 15" DIA.
- * 3" CBLOX & QBLOX only















Cylinder



Hexagon

Rectangle

Wedge





Pac Man



Totz



Arc 60°



Blox Go-Cart

Vertically oriented open storage with a light-weight airy design for Blox soft seating. Easily tucks out of the way, saving valuable floor space.

- Base panel is TFL
- Edges are 3mm PVC
- Available in silver powder coat
- Holds (16) 2" Blox
- Depth: 18" • Width: 20"
- Height: 38"



BMCOS-1818-T-MOB

BLOX Mobile Cart

Store and Go Blox Mobile Cart.

- Available in HPL and TFL
- 4 locking swivel casters.
- Depth: 17" • Width: 32.5"
- Height: 19", 42"



BMC-3217-L-MOB Holds 12 CBLOX-2-15



BMC-3217-42-L-MOB Holds 24 CBLOX-2-15



Ad Lib


Two-tier, three-tier... straight units and corner units. Ad Lib rises to the occasion. Great for use in commons, corridors, lobbies, vestibules, classrooms cafeteria lounges, and esports arenas.

- Fully upholstered, HPL and HPL with seat cushion
- Base equipped with self leveling glides
- Available in two sizes
- Drawer and book storage options available
- Tier Seat Heights: 8.5", 9", 17", 25.5", 34"










Bottom seat: 17"H Top seat: 34"H

Top & Bottom seat Depth: 18"


Unit Depth: 36"

ADD2 (larger size) Bottom seat: 17"H Top seat: 34"H Top and Bottom seat Depth: 18" Unit Depth: 40"



AD2C Bottom seat: 17"H Top seat: 34"H Top & Bottom seat Depth: 18" Unit Depth: 36"

ADD2C (larger size) Bottom seat: 17"H Top seat: 34"H Top and Bottom seat Depth: 18" Unit Depth: 40"



AD2OC Bottom seat: 17"H Top seat: 34"H Top & Bottom seat Depth: 18" Unit Depth: 36"

ADD2OC (larger size) Bottom seat: 17"H Top seat: 34"H Top and Bottom seat Depth: 18" Unit Depth: 40"




(2) FTS-4040-4D

(2) ADD2L (2) ADD3OC


(2) ADD3

Footprint as shown: 12'-10" x 10'




AD3OC Bottom seat Height: 8.5" Middle seat Height: 25.5" Top seat Height: 34" Top & Bottom seat Depth: 9" Middle seat Depth: 18" Unit Depth: 36"

ADD3OC (larger size) Bottom seat Height: 9" Middle seat Height: 25.5" Top seat Height: 34" Top & Bottom seat Depth: 10" Middle seat Depth: 20" Unit Depth: 40"



AD3C Bottom seat Height: 8.5" Middle seat Height: 25.5" Top seat Height: 34" Top & Bottom seat Depth: 9" Middle seat Depth: 18" Unit Depth: 36"

ADD3C (larger size) Bottom seat Height: 9" Middle seat Height: 25.5" Top seat Height: 34" Top & Bottom seat Depth: 10" Middle seat Depth: 20" Unit Depth: 40"



AD3 Bottom tier Height: 8.5" Middle seat Height: 25.5" Top seat Height: 34" Top & Bottom seat Depth: 9" Middle seat Depth: 18" Unit Depth: 36"


ADD3 (larger size) Bottom seat Height: 9" Middle seat Height: 25.5" Top seat Height: 34" Top & Bottom seat Depth: 10" Middle seat Depth: 20" Unit Depth: 40"




Ad Lib 2 Products

- (2) ADD3C
- (3) ADD2-L
- (1) ADD3
- (1) ADD2 (1) ADD2L

Footprint as shown: 13'-2" x 9'-9"





Ad Lib 3 Products

- (2) FRM-C1420E-26
- (1) AD2OC
- (1) ADD2
- (5) ADD2OC-L
- (1) ADD2C-L

Footprint as shown: 6'-8" x 13'-3"

Ad Lib Kitspiration



Ad Lib 4 Products


- (2) PP-20
- (4) PP-25-FR
- (2) ADD2
- (2) ADD2C
- (2) ADD2OC
- (1) O22-C0036-36
- (1) O27-C4848-29
- (2) FRM-C0018-26

Footprint as shown: 16' x 10'-7"

Ad Lib 5 **Products**

(2) AD2OC (2) ADD2C (2) ADD2

Footprint as shown: 12'-8" x 6'-8"





Ad Lib 6 **Products**

(2) ADD2 (4) ADD2OC

Footprint as shown: 9-'8" x 6'-8"

Ad Lib 7 **Products**


(2) ADD2OC

(1) FTS-4040-4C

(2) ADD2 (1) FTD-51-5C

(2) FTD-20-4D (3) CBLOX-15-2

Footprint as shown: 15' x 10'-4"





Forum Relax

Award-winning designer Timothy deFiebre expands a former Harter product group from the past. Forum brings an iconic clean edge to classic executive environments. Of course, its pure, modern lines are equally at home in remote offices, lounges and spas.

- Available in mid and high back
- 1, 2 and 3 Seater sizes available
- Fully upholstered
- Powder coated steel frame
- Glides available
- Depths: 27.5"
- Widths: 24.375", 48.375", 72.375"
- Seat Height: 17"
- * Design by Timothy deFiebre





Forum Work

Forum Work Lounge Seat has been rotated 8-degrees forward to create a more forward/upright posture which is more comfortable for laptop use and the use of other devices.

- Available in mid and high back
- 1, 2 and 3 Seater sizes available
- Fully upholstered
- Powder coated steel frame
- Glides available
- Depths: 26.5"
- Widths: 24.375", 48.375", 72.375"
- Seat Height: 17"
- * Design by Timothy deFiebre





FRM-N68E13D-TABLET-R







Duo

Designed to connect to other Duo seating and table components. Duo Lounge Seating can be used as stand-alone seating items or arranged with other Duo seating items to create many different interactive seating configurations. Ideal in commons, media space and lounge areas.

- Fully upholstered seat and back cushions
- Base and back available in HPL and oak or maple finishes
- Legs are powder coated steel with black leveling glides
- Depths: 28.5"
- Widths: 25", 35.5", 36", 45.5", 48", 60"
- Seat Height: 18"









DUO-36

DUO-L35

DUO-RL45 Center Miter

DUO-R35 Right Miter

Duo Cafe

Provides an intimate and/or interactive environment. Duo Cafe is designed to connect to other seating and table components of the Duo Collection.

- Fully upholstered seat and back cushions
- Base and back available in HPL
- Legs are powder coated steel with black leveling glides
- Counter is HPL with PVC edge
- Depths: 40.6"
- Widths: 25", 35.5", 36", 45.5", 48", 60"
- Seat Height: 18"
- Counter Height: 42"
- Counter Depth: 12"
- Overall Height: 46"



DUO2-25-CC



DU02-BI 45-CC



DU02-R35-C0 Right Miter



DUO2-L35-CC



Power/Connectivity* Available flat surfaces of base

AZTECH

- 2 Power / 1 Dual USB / 1 Open port
- · White and black face plate available
- 72" and 120" cords available



Deuce Cafe

Deuce Café Counter bench can be paired with the Deuce Lounge and many components of the Duo seating line to create interesting seat groupings. Works well as classic booth seating in commons, café and cafeteria environments.

- Fully upholstered seat and back cushions
- Bench back available in laminate, and oak or maple veneer
- Powder coated steel frame with leveling glides
- Counter is HPL with a PVC edge
- Depth: 40"
- Widths: 25", 36", 48", 60"
- Seat Height: 18"
- Counter Height: 36" • Counter Depth: 12"







DEU-36-CC





DEU-48-CC

DEU-60-CC



Deuce Lounge

Deuce Lounge and high back bench can be paired with many components of the Duo seating line to create interesting seat groupings. Works well as classic booth seating in commons, café and cafeteria environments.

- Fully upholstered seat and back cushions
- Bench back available in laminate, and oak or maple veneer
- Powder coated steel frame with plastic leveling glides
- Depth: 27-3/4"
- Widths: 25", 36", 48", 60"
- Seat Height: 18"













Shirley

Bench lounge for one-on-one conversation or group meetings. Works well as classic booth seating in commons, café and cafeteria environments.

- Fully upholstered seat and back cushions
- Opt for a 4" gap in cushions, for easy clean out
- Base available in HPL and oak or maple veneer
- HPL models receive corner guards on back panel edge corners
- Casters available
- Depths: 24", 46" for Double-face versions
- Widths: 42", 48", 60"
- Overall Height: 42", 48" for High-back version
- Seat Height: 18"



SBC-C2424-LL Corner



SBS-C2460-LL



SBC-C2424-HL High back corner




SBS-C2460-HL High back




SBD-C4660-LL




SBD-C4660-HL High back





SBOC-C2424-LL Low back Double Faced Corner







Note: Pocket Lounge and Cafe is not designed to mate with Duo Lounge or Duo Café Counter. Pocket Lounge does mate with Pocket Café Counter.

Power it up!

Power/Connectivity*

Available flat surfaces of base

- 2 Power / 1 Dual USB / 1 Open port
- White and black face plate available
- 72" and 120" cords available



Pocket Cafe

Pocket Café Counter is a quarter-round (90°) settee with a counter-height work surface integrated into the back panel. It is a great interactive component for team seating applications.

- Fully upholstered seat and back cushions.
- Available in HPL and oak or maple veneer
- Powder coated steel legs
- Black plastic leveling glides
- Counter is HPL with PVC edge
- Casters optional
- Seat Height: 18"
- Counter Depth: 12"
- Counter Height: 36", 42"

Pocket Cafe shown with Crayon Table, and Bella Stools.

Pocket Lounge

Pocket Lounge is a quarter-round (90°) settee. It is a great interactive component for team seating applications.

- Fully upholstered seat and back cushions
- Available in HPL and oak or maple veneer
- Powder coated steel legs
- Black leveling glides
- Casters optional
- Seat Height: 18"



Pocket Lounge shown with Crayon Table.



54





PRIVACY











PRIVACY



TPP31-2436SSC Single-Face Starter

Classroom Media Carrels

Carrels are perfect for independent work, peer tutoring, test taking and make up work. For use in media spaces, commons, and flexible classrooms to allow student the choice of a quieter area for study.

- Work surface is HPL
- Vertical Panels are TFL or HPL
- Posts are powder coated steel
- Posts and panels are fitted with adjustable plastic glides
- Grommet included in each work surface
- Two work surface widths of 35" and 47" available
- Starter/Adder to assemble and arrange in larger groupings
- Standard work surface height: 29"
- Overall carrel height: 48"

PANEL END



T31-2436SSC Single-Face Starter



T312436SSCA Single-Face Adder



T31-2436DSC Dual-Face Starter



T31-2436DSCA Dual-Face Adder

POST & PANEL END



TPP31-2436SSC Single-Face Starter



TPP31-2436SSCA Single-Face Adder



TPP31-2436DSC Dual-Face Starter



TPP31-2436DSCA Dual-Face Adder

Bookmark Media Carrels

Carrels are perfect for independent work, taking a break, recharging and regathering your thoughts. For use in media spaces, commons, and flexible classrooms to allow students the choice of a quieter area for study.

- Work surface is HPL
- Panels available in oak or maple veneer, and Sprayon
- Design line end panels available
- Grommets are included in each work surface
- Connectivity options available
- Post & Panel version are fitted with adjustable glides
- Starter/Adder construction allows for larger groupings
- Work surface height: 29"
- Overall carrel height: 48"



PANEL END



BPE2836SSC Single-Face Starter



BPE2836SSCA Single-Face Adder



BPE2836DSC Dual-Face Starter



BPE2836DSCA Dual-Face Adder



BPE2836QC Quad Carrel



RSC0060-BM-PE Radius Carrel Work surface

POST & PANEL END



BPP2848SSC Single-Face Starter



BPP2848SSCA Single-Face Adder



BPP2848DSC Dual-Face Starter



BPP2848DSCA Dual-Face Adder



BPP2836QC Quad Carrel



RSC0060-BM-PP Radius Carrel Work surface



PRIVACY



GTXSCT-C3036-29 24" X 36", 60", 72" 30" X 36", 60", 72"



GTX Carrel Table

Great for students who can become easily overwhelmed by common distractions in the general education classrooms. GTX Carrel Tables bring a contemporary steel base and floating work surface design, adding a modern twist to a classic furniture concept. The durability of this unit will retain it's look for years to come. For use in computer labs, commons, and media spaces.

- Work surface available in HPL, 3mm PVC edges
- Privacy panel available in HPL, 3mm PVC edges or 3Form Acrylic
- Powder coated steel frame with non-marring leveling glides
- Casters optional
- Single and Double Face Carrels
- Work surface height: 29"
- Standard carrel height: 40"





Cabana

Cabana Panel End Study Carrels are your cubicleshaped oasis of privacy for focused tasks. Pair with your favorite seating for the perfect blend of comfort and privacy. Each pod includes a side shelf for storage while you get-down-to-business on the spacious work surface.

- Available in HPL with a PVC edge
- Starter/Adder configurations
- Work surface grommet and wire management channel are standard
- Panels receive adjustable leveling glides
- Work Surface Height: 29"
- Overall Height: 33.5"



Power it up!



Cabana with Engage Chair



Cabana Starter/Adder units with Full Time Halfbacks Left and Right units available.



Cabana ZigZag unit CAB-Z4-C3844L with **Engage Chairs** Sold in 2, 3, 4, and 5 groupings.

Cabana Kitspiration

Cabana Face-to-Face



Products

- (1) CAB-C3884L
- (2) WNK-3030
- (1) O17-C3030-29

Cabana Face-to-Face (Double faced)



Products

- (1) CAB-C3884DFL
- (1) CAB-C3884DFLA
- (8) WNK-3030
- (4) O17-C3030-29

Cabana Side-by-Side



Products

- (1) CAB-C3884L
- (1) Full Time Rectangle Ottoman
- (4) O17-C3030-29



PRIVACY



Add our Nests to common areas, media centers, lounge areas, classrooms, cafeterias, and hallways. Upholstered privacy space provides a barrier and with the open sides still allows students to remain part of the environment. The Nest can be used as stand-alone unit or in a bookcase run.

- Available with open or closed back construction
- Vertical panels available in HPL and TFL
- Optional fully upholstered bottom, storage bottom unit or bookshelf ends
- Seat Height: 18"Depths: 20", 24"Widths: 48", 60"

Nest

• Overall Heights: 54", 72", 84"

Fully upholstered bottom with optional Connectivity Panel





Finch Nest NSTOF-BS2-2480L-42

Depth: 24" Width: 80" Height: 42"

Display Shelves on each side of unit have two adjustable shelves. Edges are banded with 3mm PVC.

Robins Nest NSTR-1848T-60

Fully upholstered interior Storage bottom Depth: 18" Width: 48" Height: 60", 72"

Storage bottom shown with QBLOX-17-6





TABLES & DESKS







mediatechnologies' tables and desks are classic and modern, built to last, and modular to effectively support environments such as media spaces, classrooms, makerspaces, computer labs, cafes, mulitpurpose, commons and third spaces. With a multitude of shapes, sizes, mobility and storage options, we have a table for every space!

I ES & DESKS



Forum Work Table

The Forum product line is timeless and defined by its inconspicuous frame profile. Its substantial yet understated base and sufficient work surface, make it easy to add to any environment for impromptu collaboration. Design by Timothy deFiebre

- HPL oval shaped worksurface, 3mm PVC edge
- Powder coated steel base
- Non-marring, polyurethane glides
- Available heights: 26"

STANDARD SHAPE



14" x 20"



Forum Side Gig is available in two shapes, offering admirable size to a private workspace. Collaborative, flexible and easy to move, these tables are at home in hotels, offices, airports, lounges and alternative offices and classrooms. Design by Timothy deFiebre

- HPL worksurface, 3mm PVC edge
- Powder coated steel disc-base
- Non-marring, rubber glides
- Available heights: 26"

STANDARD SHAPES



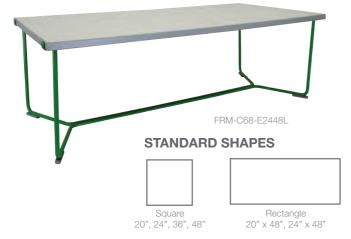








FRM-C1420E-26



Forum Coffee Table

Today one can work just about anywhere, a workspace need be collaborative, flexible and dynamic. Turn lounge spaces into team spaces with Forum! Design by Timothy deFiebre

- HPL worksurface, 3mm PVC edge
- Powder coated steel base
- Non-marring, plastic glides available
- Widths: 20.375", 24.375", 36.375", 48.375"
- Available heights: 16.75"

Full Time Ottable

Make it Full Time all-the-time, with the Full Time Ottable. Designed to coordinate with Full Time lounge seating, the ottable pairs easily as a seat or table.

- HPL worksurface, 3MM PVC edge
- Choose from multiple leg styles
- Available heights: Junior-16"glides, 18"

Add the following suffix to the model number...

- -4C for four casters
- -5C for five casters (pentagon, round, crescent)
- -4W for 4 wood legs
- -5W for five wood legs (pentagon, round, crescent)

For Junior sizes add "J" before size, example: FTCJ-30



STANDARD SHAPES



Rectangle

36" x 48"





Square 36"



Caster



Wood leg



Steel Post leg



Duo leg



Jr. Glides 16" H



BLES & DESKS



Duo Coffee Table

A casual table, built to last and aesthetically pair with other members of the Duo Family in community-centered environments.

- HPL worksurface, 3MM PVC edge
- Open storage available in oak or maple, Sprayon or HPL
- Powder coated steel legs
- Non-marring, nylon adjustable glides
- Available heights: 14", 21"

STANDARD SHAPES







Square

Rectangle

Duo Connector Table

The connection in the Duo Family, working to bring things together. Available in a multitiple shapes, with an open or closed base style.

- HPL worksurface, 3MM PVC edge
- Open storage available in oak or maple, Sprayon or HPL
- Open or closed units available
- Powder coated steel feet
- Non-marring, nylon leveling glides
- Available heights: 14", 21"



DUC-2424-O-14 Open Unit



Connectivity options available * On closed units only.

STANDARD SHAPES



Rectangle Widths: 18", 20", 24", 36", 52" Depths: 24"



Square 24"



CR45 Flat Side Wedge 36"W, 24" Returns



Wedge 20"W 24' Returns



DUC-2424-C-14

Closed Unit

CR45 Wedge 20"W. 24" Returns



CR90 Flat Side Wedge 35"W. 24" Returns 52"W, 24" Returns



CR90 Wedge 35"W. 24" Returns 52"W, 24" Returns



Duo Connector Kitspiration



Duo Connector Kit Products

- (4) Full Time Ottoman FTD-20-5C
- (4) Push Pop Stools PP-25-FR
- (2) Duo Café DUO2-48L-CC
- (1) Orbit Rectangle Table O22-C3048-29
- (1) Orbit Square Table O27-C4242R-29
- (1) Duo Connector Rectangle Bench DUC-2452-USCL-18
 (1) Duo Connector Wedge Bench DUC-2452-USCR90L-18
 (1) Duo Connector Wedge Table DUC-2435-CR90L
 (1) Duo Connector Square Table DUC-2424-CL-14

Footprint as shown is 9'-8" X 15'



TABLES & DESKS



DR24T-22

Classica

A classically casual table, easily inocorporated into any commons, third space, or mediaspace.

- HPL, oak or maple veneer worksurface
- Base available in oak or maple, and Sprayon
- Heights available: 22"

Power it up!
Connectivity options available

STANDARD SHAPES





Square 20", 26"

Round 18", 24"

Metro

A member of the Metro line of tables and Design Line. Hand routered, tapered legs offer a unique design element to unify your space.

- HPL worksurface, 5/8 wood edge
- Wood legs available in oak or maple, and Sprayon finishes
- Non-marring, polyurethane glides
- Available heights: 18", 22"

STANDARD TOPSHAPES



Depths: 24", 30"

Widths: 24", 30", 48"

Square 24", 30"



Round



Vector

An occasional table so durable, it doubles as a seat. The understated asymmetrical table apron offers an unexpected design element to an otherwise ordinary occasional table.

Square

24", 30'

HPL worksurface, 3mm PVC edge

M2424T-22

- Powder coated steel base
- Non-marring, polyurethane glides
- Available heights: 18", 22"

STANDARD TOPSHAPES



Round 30"



Rectangle Depths: 24", 30" Widths: 24", 30", 48"



Orbit

A familiar design, and low-profile base allows this table to pair with any product family without having to negotiate table legs.

- HPL worksurface, 3mm PVC edge
- Available with square or radiused corners
- Powder coated steel disc-base
- Non-marring, mini glides
- Available height: 16"

STANDARD TOP SHAPES







30", 36"



O17-C0030-16



Derby

An extension of the Derby family, classic and sturdy.

- HPL worksurface, 3mm PVC edge
- Available with square or radiused corners
- Powder coated steel x-base
- Non marring, plastic leveling glides
- Available heights: 18", 22"

STANDARD TOP SHAPES



Square 24", 30"

Round

Cesar

Our very own design. Take Cesar throughout your project, providing continuity to your environment regardless of table function.

- HPL worksurface, 3mm PVC edge
- Available with square or radiused corners
- Powder coated steel column with aluminum feet
- Non-marring, polyurethane glides
- Available heights: 18", 22"

STANDARD TOP SHAPES



Square









Malibu

Elevate your space with Malibu's robust steel frame and floating worksurface. Designed for comfort and an elegance that fits into any environment.

- HPL worksurface, 3MM PVC edge or add detail with a beveled hardwood edge
- Powder coated steel frame
- Non-marring, nylon adjustable glides
- Casters optional
- Available height: 29"

• CASTERS STANDARD TOP SHAPES









Rectangle Depths: 24", 30", 36" Widths: 36", 42", 48", 60", 72" Square 42", 48"

Round 42", 48'

Peadique

Peadique Cafe tables are a popular choice for creating small, casual breakouts in commons areas. Students can gather and collaborate in a more laid back atmosphere.

- HPL worksurface, 3mm PVC edge
- Powder coated steel frame
- Non-marring, nylon glides
- Heights available: 29", 36", 42"

STANDARD TOP SHAPES



Round 22", 32", 37"



Grootable

Grootable (\gr\u00fc'-te-bel) mounted base tables are ideal for cafeteria, caf\u00e9, seminar and lecture hall spaces. Employ as a table or as counter space. Molded plastic cover with black finish hides mounting hardware in floor and allows for easy cleaning.

- HPL worksurface, 3mm PVC edge
- Modesty Panel available
- End panels available
- Powder coated steel fixed base
- Available heights: 29", 36", 42"
- * Floor mounting hardware not included.
- Modesty Panel

STANDARD TOP SHAPES





Rectangle Depths: 24", 30" Widths: 36", 48", 60", 72"





Connectivity wiring can be pulled through column tube or externally through the use of an optional racecway.

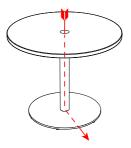
GRT-C2436-29





The classic disc base table in a lot of different styles can still create a splash.

- HPL worksurface, 3mm PVC
- Powder coated, low profile steel disc-base
- Non marring, mini polyurethane glides are standard
- Depths: 36", 40"**, 42", 48", 54", 60"*
- Widths: 36", 42", 48", 54", 60"*
- Heights available: 29", 36", 42" ** 40" Depth refers to Pick shape
 - *32" disc base does not include leveling glides. Leveling glides for this base are available with an upcharge.



Wire management model has 4" dia column and a step-up place beneath the worksurface. Cable exits beneath the disc base.







Port

STANDARD TOP SHAPES

1 Base



Round 36", 42", 48", 54", 60"



Square 36", 42", 48", 54",



Hexagon 42", 48", 54", 60"



42", 48"



Pick 40" x 42"

2-3 Bases * table widths of 120" or greater require 3 bases



Rectangle 24", 30" X 48, 60, 72 36", 48" X 60", 72", 84", 96", 120" 60" X 72", 84", 96", 120", 144"



Boat 36", 48", 60" X 72", 84", 96", 120", 144"



Racetrack 36" X 72", 84", 96", 120" 48" X 60",72", 84", 96", 120", 144" 60" X 72", 84", 96", 120", 144"



D Depth: 36" Widths: 72", 84", 96"



Light Bulb Depth: 36" Widths: 72", 84", 96" Diameter: 48"

Valour

The Valour table serves as the backbone for any impromptu alternative instructional zone, empowering learners to take an active role in their education. From K-12 classrooms or administrative conference and training rooms, users can arrange full-time lounge seating and tables into endless configurations for that "just right" learning environment. Valour is defined by clean lines, and a simple leg to create a serpentine touchdown space that allows for greater capacity and interaction.

- HPL worksurface, 3mm PVC
- Powder coated, post legs
- Powder coated perforated steel modesty available

Ensemble AEMB-2P1UC-72-B

- Non marring, polyurethane glides are standard
- Heights available: 27", 29", 36", 42"





Trap Widths: 48", 60"

Returns: 24", 30"

Pac Man 36", 48"

Half Round 24" X 48" 30" x 60"



48" X 48"

60" X 60"

Cog

STANDARD TOP SHAPES

Connectivity options available



Round 36", 42", 48", 54", 60"



Square 36", 42", 48", 54",



Rectangle 18" X 48", 60", 72" 24" X 48", 60", 72"



Boat

36" X 60"

42" X 60"

Curve Widths: 78", 96" Returns: 24"



30" X 60", 72" 42" X 60", 72"

48" X 60", 72"

Wave 30" x 60"



Beanie 30" x 60"

Valour Kitspiration



Products

- (4) Hannah Stools HAN006
- (2) Valour Curves VLR-C2478-60CRV-42
- (1) Orbit D Table O27-C4872D-29
- (2) Full Time Halfbacks FTCBV2-60-5C
- (2) Full Time Round Ottoman FTD-20-5S

Footprint as shown is 11'-3" X 11'-2"



Milestone

Tried and true, Milestone's traditional style provides visual appeal and reliability to any space. From café to classrooms, and reading spaces to conference rooms, Milestone's breadth of line fits many applications.

- HPL worksurface, 3mm PVC edge
- Powder coated steel base
- Non-marring, leveling glides
- Casters available
- T-Base legs available collaborative or training styles
- Flip top option available on most models
- Available hieghts: 29", 36", 42"



Milestone Beanie tables with T-Base configure together easily for collaboration.







STANDARD TOP SHAPES

1 Base



Square* 36", 42", 48", 60"

2-3 Bases * table widths of 120" or greater require 3 bases



Wave 30" X 60"



Beanie 30" X 60"



Flair 30" X 60"



Sprocket 60"



Square and Rectangle* available with rounded corners



Trap
24" X 48"
30" X 60"
30" X 72"
36" X 72"




Rectangle* Depths: 24", 30", 36" Widths: 36", 48", 60", 72"



Boat 30/36" X 72" 48" X 96" 48" X 120" 48" X 144"



Racetrack 36" X 72" 48" X 96" 48" X 120" 48" X 144"



BASE STYLES









* Inset placement available







Column Wraps

FINALLY a way to re-purpose those existing columns! Available to fit round and square columns in three hieghts. Please contact your mediatechnologies sales representative for a column wrap consultation.

- HPL with 3mm PVC edges
- Square or round center
- Powder coated steel supports
- Non-marring, nylon adjustable glides
- Available heights: 29", 36", 42"




elements counter

Supports provide strength and flexibility. Track mounted counter allows you to craft a space that matches your individual style. Remove, or reconfigure with out damaging the wall.

- HPL with 3mm PVC edges
- Full length vertical support
- 20" and 24" Depths
- 24" to 144" W in 6" increments
- Height available: to fit your needs

Part of the elements line of track mount casegoods.





Sprayon

Sprayon finishes apply to veneer only.

Sprayon finishes are lacquer colors and are provided in the same manner as any of our oak or maple veneer finishes. There is a one time charger per order/color (call for pricing). Actual colors may differ slightly from these representations. Choose from neutrals, or our color coordinate with our TFL, HPL, Polypropylene, powder coat and PVC selections.



Bookmark

Beautiful, and traditional wood tables easily pair with other members of the Bookmark Family to set the tone of your space.

- HPL work surface with 5/8 wood edge
- Base is oak or maple
- Sprayon finish available
- Apron is optional
- · Legs are fitted with black adjustable glide
- Available heights: 27", 29"



STANDARD TOP SHAPES



48"

24" x 36" 30" X 60" 30" X 72" 42" X 72" 48" X 72"

48" X 90"

Roun 42" 48"

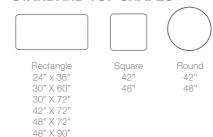


Metro

A member of the Metro Design Line family. Elevate your design with our Metro table. Influenced by Art Deco, the Metro utilizes a tapered leg with decorative, hand-painted black recess detail at the top.

- HPL work surface with 5/8 wood edge
- Base is oak or maple
- Sprayon finish available
- Legs are fitted with black adjustable glide.
- Available height: 27", 29"

STANDARD TOP SHAPES







Downtown

Parsons-style design is the perfect combination of simplicity, elegance and solid structure.

- HPL work surface
- Side panels are HPL with "self-edge" or oak or maple with 8mm wood edges
- Adjustable leveling glides
- Panel-mounted vertical wire management
- Available depths: 24"*, 36", 42", 48"
 - * 24" depth is single faced
- Available widths: 60", 72", 84", 96"
- Available heights: 29", 36", 42"





Downtown Kitspiration



Downtown/Shirley Products

- (2) SBS-2448-H Shirley Booths
- (1) SBS-2424-H Shirley Booth Corners
- (1) DT-A2460L-29-SF Downtown Table
- (2) SML-R35010 Smile Chairs
- (1) O32-C0048QR-29 Orbit Quarter Round Table

Footprint as shown is 10.83'D x 6'W 64.98 Sq. Ft.



Downtown/Halfback Products

- (1) FTRB2-2436-4D Full Time Halfback
- (1) DT-A3672-36 Downtown Table
- (4) ARC-S55F43BH Arc Stools

Footprint as shown is 8'D x 6.92'W 55.36 Sq. Ft.





GTX Community

GTX Community... sleek bench-style community table, serves as a temporary touchdown or facilitates group work or dining.

- HPL worksurface, 3mm PVC edge
- Powder coated steel frame
- Non-marring adjustable leveling glides
- Available depths: 24", 30", 36", 42", 48"
- Available widths: 96", 120"
- Available heights: 36", 42"

Phlex

ZP6-C4296-HXR-42

ACCESSORIES



Backpack hook BPH

Zip

Industrial tones, with a contemporary twist. Zip Legs are heavy duty, with built-in wire management for any gathering need.

- HPL worksurface, 3mm PVC edge
- Powder coated heavy-gauge steel
- Built in wire management
- Adjustable glides
- Available heights: 29", 36", 42"
- ACCESSORIES



Backpack hook BPH



Cable Grip



STANDARD TOP SHAPES



Rectangle Depths: 36", 42", 48" Widths: 48", 60", 72", 84" 96"



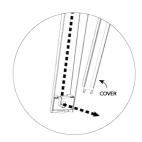
Square 36", 42", 48", 60"



Round 42", 48", 60"



Phlex 42" X 96"



Kirby

Classic, parson-style community table, the Kirby is lightweight cousin to the Downtown table which allows for mobility and greater flexibility in commons, media centers, thirdspaces, lounges, corridors and administrative suites.

- HPL work surface, 3mm PVC edge
- Vertical panels available in HPL or TFL
- Adjustable leveling glides
- Casters are optional
- Available depths: 24"*,30", 36", 42", 48"
- * 24" depth is single faced
- Available widths: 60", 72", 84", 96"
- Available heights: 29", 36", 42"
- OCASTERS (OPTIONAL)



Locking Caster Panel brackets available in black or silver





Backpack hook BPH



Cable Grip



Power it up!
Connectivity options available.

Connectivity options available. Aztech AZ-2P2U1O-120-BA







Nomad Table

Gone are the days of static meeting spaces. The latest addition to the Nomad product line offers the same flexibility in otherwise fixed, collaborative environments with out sacrificing power or aesthetic.

- HPL work surface, 3mm PVC edges
- Vertical panels available in HPL or TFL
- Powder coated steel frame
- Casters
- Available heights: 29"

STANDARD TOP SHAPES



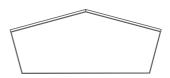
Curve 30" X 74"



Curve 30" X 37"



Rectangle 30" X 60", 72"



Chevron 30" returns X 72"



ModTrak4 Power it up! Connectivity options available.





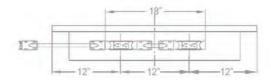
Shown mounted beneath table top

Standard Features:

- Mount below worksurface, in troughs, or in the
- panels of your cubicle jungle 4 wires, 1 or 2 circuits, 20 amps each
- (Circuit 1 and 2 only depending on power entry)
- 13 Duplex receptacles per circuit
- 26 -15 Amp duplex receptacles per power infeed maximum
- Easy to install and reconfigure
- Requires less space UL recognized as an office furnishing accessory
- UL Listed as Manufactured Wiring System
- More economical than 8-Wire System


36" Table Kit

Model Number: MT-4T-36



48" Table Kit

Model Number: MT-4T-48



ModuLink



MDS-3P1UC

Standard Features:

- Create a system of power for workstations, training and flexible workspaces. Easily connect up to six power units together with our sleek, slim and unobtrusive modular, code compliant ModuLink.
- Receptacle configuration options:
 - 3 Power / 1USB / 1USB-C
- Models include three 15A receptacles, one USB Type-A port and one USB Type-C port for 15W of shared power
- Easy installation for quick changes and moves
- Power and charging combinations that get the job done
- Models include three 15A receptacles, one USB Type-A port and one USB Type-C port for 15W of shared power
- Jumper Cable accessory to add length to any system







Middle Unit



MDS-3P1UC Starter Unit



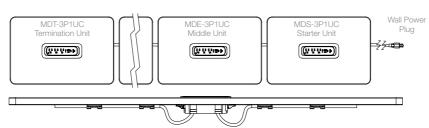




Colors:



White









Crayon

Crayon is an interactive work space and multimedia conferencing solution that provides various power options for media sharing and charging.

Base cabinet doubles as support and housing for technology and wire management.

- HPL worksurface, 3mm PVC edge
- HPL or oak or maple veneer cabinet
- Powder coated steel column-disc base
- Non-marring, plastic glides are standard
- Available heights: 29", 36", 42"

*Surface suitable for attaching the mount for a flat screen monitor.

STANDARD TOP SHAPES



Rectangle 30" X 60", 30" X 72" 36" x 60", 36" X 72" 42" X 60", 42" X 72" 48" x 60", 48" X 72"



30" X 60", 30" X 72" 36" x 60", 36" X 72" 42" X 60", 42" X 72"



Light Bulb Depth:36" Widths: 72", 84", 96" Diameter: 48"



CY-C3660LD-29
Shown with optional dual flip up power/data ports.
*TV mount not included.
*TV not included.



Crayon Kitspiration



Crayon/Pocket Café Products

- (1) Crayon Table CY-C4872LD-29
- (2) Pocket Curved Cafe PKT-QR90-CC42
- (8) Bella Stools BES-31L

Footprint as shown is 10.66'D x 13.66'W





Indy

The perfect backrest to Full Time ottoman or Wink soft seating. Indy fosters student and administrative collaboration. Serving as the perfect breakout solution in classrooms, media centers, corridors, administrative suites and anyspace that needs to capitalize on density within a smaller footprint.

- HPL worksurface and base, 3mm PVC edge
- Available in 60° Curve, straight, and multi-faceted
- Adjustable leveling glides are standard
- Available heights: 29", 36", 42"

ACCESSORIES



Backpack hook

STANDARD TOP SHAPES





Rectangle Widths: 48", 60", 72" Depths: 18", 24"

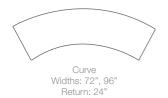


Drift

Drift Tables available in convex and concave options to work seamlessly with the aesthetic of our Drift Shelving.

- HPL worksurface, base available in HPL or TFL, 3mm PVC edge
- Perforated, powdercoated steel front
- Available in 60° Curve, straight
- Available heights: 30", 36", 42"

STANDARD TOP SHAPES





Cirrus Curve

Set the stage with Cirrus Curve. The inviting curved table serves as the perfect way-finding solution for all presentation activities within larger, multipurpose spaces.

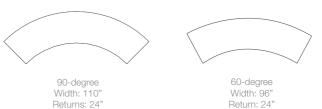
- HPL work surface, 3mm PVC edge
- Structural, curved, full-height HPL modesty panel is standard
- Wire management grommets are optional
- Powder coated steel leg frame
- Legs are fitted with adjustable glides
- Available heights: 29", 36", 42"





STANDARD TOP SHAPES

Returns: 24"



Drift Table Kitspiration



Drift/Halfback **Products**

- (4) Romak Stools RMS2-30L
- (2) Drift Tables DFTTS-2472X-L-36
- (1) Orbit Round Table O27-C0060-29
- (2) Full Time Halfback FTCBV2-60-5C
- (3) Rojon Stools RJN-18C

Footprint as shown is 11' 9" x 11" X 11"





Cirrus

The Cirrus product line features a cantilever leg style that allows for ease with working independently or with your neighbor. A perfect solution for labs, esports classrooms or arenas and administrative areas.

- HPL worksurface, 3mm PVC edge
- Veneer or laminate modesty panel is standard
- * 36" and 42"H models recieve full-height modesty panels
- Powder coated steel leg frame
- Non-marring, adjustable nylon glides
- Available heights: 29", 36", 42"

STANDARD TOP SHAPES



Rectangle 24" x 36", 42", 48", 60", 72" 30" x 36", 42", 48", 60", 72"



Scalloped 30" x 36" 30" x 48" 30" x 60"

ACCESSORIES



Backpack hook BPH

Cirrus Computer

The ideal solution for tech-heavy environments.

- HPL worksurface, 3mm PVC edge
- · Veneer or laminate modesty panel is standard
- * 36" and 42"H models recieve full-height modesty panels
- Wire management channel and grommets standard on Cirrus Computer model
- Powder coated steel leg frame
- Non-marring, adjustable nylon glides
- Available heights: 29", 36", 42"

ACCESSORIES



Backpack hook





STANDARD TOP SHAPES



Rectangle 24" x 36", 42", 48", 60", 72" 30" x 36", 42", 48", 60", 72"



Scalloped 30" x 36" 30" x 48" 30" x 60" 30" x 72"

WCT

Modular components combined to keep lines clean and cost down!

- HPL work surface, 3mm PVC edge
- 1 grommet per user per space is included
- Modesty/wire management panel is standard
- End panels available in maple or oak veneer
- Panels can be specified to coordinate with other elements in the design environment.
- Powder coated steel leg frames
- Non-marring, adjustable leveling glides are standard
- Optional casters available.
- Available heights: 29"







Danta

Rectangle Depths: 24", 30" Widths: 37", 48", 60", 72", 105"

Scalloped 30" x 36" 30" x 48" 30" x 60"

Corner Footprint: 42"x42", 48"x48" Returns: 24"L/R, 24"L 30"R, 30"L 24"R, 30"L/R





Black



BASE STYLES

Steel Leg



Panel end

Power it up!

Connectivity options available. See Connect Brochure for options.











Z Table

Named for its sturdy "Z-Shaped" steel frame, single and dual surface Z tables offer an ideal solution for techheavy environments, labs, esports and studios. Dual worksurfaces allow additional work surface for pencil and paper, peripheral devices, books and keyboards.

- HPL worksurface, 3mm PVC edge
- Grommets are standard
- Wire management/modesty steel panel is standard
- Powder coated steel frame
- Non-marring, leveling glides are standard
- Casters available
- Available height: 29"

CASTERS

STANDARD TOP SHAPES







Backpack hook BPH



Rectangle Depths: 30" Widths: 36", 48", 60", 72"



30" x 36"

30" x 48" 30" x 60" Controller 30" x 45"



Stellar

A playful, and modern take on traditional science tables. Stellar is a workhorse of a table, and conveniently designed to work in your hands-on spaces.

- HPL work surface, 3mm PVC edge
- Trespa or Chemical Resistant HPL available on rectangle models
- Lego® table topper available
- Base is oak or maple
- Available in a Sprayon finish
- Non-marring glides are standard
- Casters optional
- Available height: 30"

CASTERS



Black



STANDARD TOP SHAPES



Rectangle Depths: 30", 36", 42" Widths: 60", 72"



Square 42" 48"



Round 36" 42" 48"



Clover 60"

Power it up! Connectivity options available.



- (4) Carlo Stools CR-18A
- (1) Stellar Table STR-C4242-30

Table Toppers are designed to fit on the following size table tops:

Table Topper 30"D x 60"W 30"D x 60"W 36"D x 60"W 36"D x 60"W 36"D x 74"W 44"D x 74"W 42"D x 72"W 44"D x 44"W 50"D x 50"W 48"D x 48"W



- (4) Bola Stools BOL-R45513
- (1) Stellar Table STR-C4242-30
- (1) Lego® Table Topper TTLGL-C4444-T-5-GY





SST

Solid, strong and ready for any task. An alternative to the traditional, wood science table, SST's steel frame offers less vulnerability to chemical spills.

- Worksurface is HPL, with 3MM PVC edges
- Trespa or Chemical Resistant HPL available
- Non-marring, adjustable glides are standard
- Casters optional
- Available height: 29"

STANDARD TOP SHAPES



Rectangle Depths: 24", 30", 36" Widths: 36", 42", 48", 60", 72", 84", 96"



Square 42" 48"



Round 42" 48"



Science

Our traditional wood science tables are designed for use in hospitals, photographic darkrooms, nurses' stations, mad scientists' labs and physician examining rooms.

- Work surface available in HPL with 3MM PVC
- Chemical resistant HPL, or Trespa top available
- Optional LDPE leg protectors available
- Depths: 24", 30"
- Widths: 48", 54", 60", 72"
- Heights available: 30", 36"



Edison

An ideal Work-Lab/Makerspace component. Edison's "no-nonsense" steel frame, heavy-duty casters and resilient HPL worksurface, ensures fortitude and the ability to withstand the daily wear and tear when inventing.

- Worksuface is standard HPL, 3mm PVC
- Available in Butcher Block and Solid Phenolic
- Powder coated steel frame
- Storage Cabinet/drawers available in HPL or TFL
- Locking heavy-duty casters are standard
- Available depths: 36", 42", 48"
- Available widths: 60", 72", 84"
- Available heights: 29", 36", 42"





Surfboard SFB-1824





OPTIONAL COMPONENTS



FD-3SF

3 Standard Drawers for one face of the Edison Open or Storage tables. Available in HPL or TFL *ED-3SD component may be added to either EDO or EDS tables.



EDS-SDCS

Drawer/cupboard storage for one face of the Edison Storage Table. Available in HPL or TFL *EDS-SDCS component may be added to EDS tables only.



Clover Top: WBXI-C5454CL Cabinet: Open Storage WBXI-OS3036-TT-MOB

Work+Box Island

The Work+Box Family of tables provides ample workspace and storage opportunities to make, create, test, and learn. The Island can be configured to meet your specific needs, whether it be cupboard and drawers, open, cupboard or tote storage.

- Worksuface is HPL
- Cabinet available in HPL or TFL
- Locking casters are standard
- Heights available: 29", 36", 42"
- ACCESSORIES







Backpack hook

Toto Tote TOT03-T29

Surfboard SFB-1824

STANDARD TOP SHAPES



Clover 48", 54", 60"



Square 48", 54", 60"



48", 54", 60"



Macaroon 54" X 72"



Sprocket 54", 60"

STANDARD CABINETS



Cupboard Stoarge, Drawers & Open Storage WBXI-CS3D3029-TT-MOB



Open Storage WBXI-OS3036-TT-MOB



Open Storage WBXI-CS3060-TT-MOB



Open Storage WBXI-TOT3329-TT-MOB

Toto Totes

Available in colors including translucent, used with tote rails or inside cubbies, Toto Totes are a fun way to get organized!

- Available in 3" and 6" depths
- Color coordinate with our TFL, HPL, Polypropylene, powder coat and PVC













WBXD-C2760-36-TOTO-L-MOB (Totes sold separately)

The use of these connecting magnets give the WORK+BOX docking tables the ability to be connected and separated easily without hooks or clamps.





WORK+BOX Dock can accommodate table-top clamp-on power units.

Work+Box Dock

Work+Box Dock, great for grouping with each other, other products, or underneath upper storage casework out of the way. Available in open storage with one or two adjustable shelves, cupboard storage with one or two adjustable shelves, or open tote storage.

- Worksuface is HPL
- Cabinet available in HPL or TFL
- Locking casters are standard
- Heights available: 29", 36", 42"



SHAPES





Work+Box Dock Kitspiration



Products

- (1) Edison Open Table EDO-P4260-36
- (1) Work+Box Dock Cupboard WBXD-C2760-36-CS-TT-MOB
- (4) Carlo Stools CRS-25A

Footprint as shown is 83"D x 121"W 69.2 Sq. Ft.



- (1) Edison Open Table EDO-P4260-36
- (1) Work+Box Dock Cupboard WBXD-C2760-36-CS-TT-MOB
- Work+Box Dock Open Tote WBXD-C2760-36-TOTO-T-MOB
- (4) Carlo Stools
- (4) 6" TOTO Totes TOT06
- (13) 3" TOTO Totes TOT03
- (17) Pair of Toto Tote Rails TOTR-PR-T15

Footprint as shown is 83"D x 100"W 57.45 Sq. Ft.

Work+Box Plank

The Work+Box Plank offers open, cupboard and tote storage to store all of your supplies.

- Worksuface is HPL
- Cabinet available in HPL or TFL
- Locking casters are standard
- Heights available: 29", 36", 42"
- ACCESSORIES



Backpack Hook BPH



Toto Tote



WBXP-C4860-36-CS-TT-MOB *Features cupboard storage on two opposite sides



WBXP-C4860-36-OS-TT-MOB

*Features open storage on two opposite sides.



WBXP-C4860-29-TOTO-LL-MOB *Features open tote storage on two opposite sides. Totes not included. Sold Separately.

Work+Box Lite

The Work+Box Lite offers freestanding and mobile open or tote storage. Easily accommodates one user per side for group work.

- Worksuface is HPL, 3mm PVC edge
- Cabinet available in HPL or TFL
- Freestanding and mobile available.
- Heights available: 24", 27", 29"
 *Freestanding unit accepts two more totes the mobile unit.
- ACCESSORIES




Backpack Hook



Toto Tote TOT03-T29










CESCC-C3450-CRV-L-29 Cirrus Esports Console Cabinet Back, Curved



CESCC-C3544V-L-29/48 Cirrus Esports Console Cabinet Back (Concave)



CESPC-C3344X-L-29/48 Cirrus Esports Console Panel Back (Convex)





CESCC-C4044X-L-29 Cirrus Esports Console Cabinet Back (Convex)

STANDARD TOP SHAPES





Convex 36" D x 44" W

Cirrus Esports Console

Cirrus Esports Consoles are designed to support your gaming facilities, working seamlessly within your infrastructure to provide the ultimate club or team experience. Paired with ergonomic adjustable height chairs, like Vertagear Gaming Chairs, ensuring a comfortable and healthy posture for gamers while they compete! 3 models of Cirrus Esports Consoles are available, our Cabinet Back model features top of the line wire management, designed to create runs for 3 v 3, 6 v 6 competitions seamlessly. The Panel back model, is a lite version of the the latter while still offering cable management. Our Curved model is unique to the Esports arena, as it creates more of a dome feeling, keeping gamers in their own space from the audience while still allowing for wire management. All models accept monitors on the back (spectator facing side) to allow for viewers to see gamers in action and view their personal stats.

- High pressure laminate work surface, 3mm PVC edge
- Cabinet and/or vertical panels available in HPL or TFL
- Powder coated steel frame
- Non-marring, leveling guides are standard
- Overall Height: 48"
- Worksurface Height: 29"



Classroom tables and desks are not a one-size fits all, just as the classroom itself can be in a constant state of change, for different types of student and teacher focused functions. Our classroom tables and desks options offer many configurations for social and individual learning, group collaboration, and many more classroom layout and seating arrangements to fit the educators style of teaching and the students need for engagement and collaboration.









Cesar

Cesar was developed right here in Shelby, MI. The steel column and cast aluminum base is lighter than it's competitors. With an assortment of shapes and base styles, Cesar invites work, collaboration, and rest.

- HPL worksurface, 3mm PVC edge
- Powder coated steel column-base and aluminum feet
- Non-marring, leveling glides are standard
- Casters available
- T-Base legs available "inset"
- Flip top option available on many models
- Available heights: 29", 36", 42"



Cesar's comprehensive line allows for inset legs to create a larger gathering space when combining shapes together. Footprint as shown: 8' x 12'



STANDARD TOP SHAPES 1 Base



24", 30",36"





2-3 Bases * table widths of 120" or greater require 3 bases



Rectangle 20.5" x 36", 48", 60", 72 " 24" X 36", 48", 60", 72" 30" X 48", 60", 72" 36" X 48", 60", 72" Available with square or radiused corners



Roungle 42", 48", 60"



Flair 30" X 60"



Sprocket 42", 48", 60"



Wave 30" X 60"



Beanie 30" X 60"



Trap 24" X 60" 30" X 72"







BASE STYLES











T-Base



Derby

Derby's durability, style and wide-ranging assortment of shapes and base styles supports today's educational environments while it is also ideal for multi-purpose spaces.

- HPL worksurface, 3mm PVC edge
- Powder coated steel base
- Non-marring, leveling glides are standard
- Leveler extensions available
- Casters available
- T-Base legs available "inset"
- Flip top option available on many models
- Available heights: 29", 36", 42"



Derby Sprocket tables with T-Base configure easily into sizable groupings when gathering is required.

Footprint as shown: 12' x 15'

FOLDING BASEACCESSORIES







Backpack Hook BPH

Toto Tote

Surfboard SFB-1824

FLIP TOP









M-_-MDL-FT

STANDARD TOP SHAPES 1 Base



36", 42", 48", 54", 60" 4X Base- 42", 48", 54", 60"



Square 36", 42", 48", 54", 60" 4X Base- 48", 60" Available with square or radiused corners

2-3 Bases



Rectangle 20.5" x 36", 48", 60", 72" 24" X 36", 48", 60", 72" 30" X 36", 48", 60", 72" 36" X 48", 60", 72" Available with square or radiused corners



30" X 60"



Roungle 42", 48", 60"



Sprocket 60"





Beanie 30" X 60"



Wave



Trap 24" X 60" 30" X 72"



Crescent 20" Returns X 70"



Flair 30" X 60"





BASE STYLES







Eclipse Beanie tables with T-Base configure together easily for collaboration.

Footprint as shown: 12' x 15'

BASE STYLES







Eclipse

Minimalistic with an edge. Eclipse offers strength, and durability with it's low profile base.

- HPL worksurface, 3mm PVC edge
- Powder coated steel base
- Non-marring, leveling glides are standard
- Casters available
- Available heights: 29", 36", 42"



Backpack Hook BPH

Toto Tote TOT03-T29



Surfboard SFB-1824





M-_-MDL-FT

FLIP TOP



STANDARD TOP SHAPES

1 Base



42" 4X Base- 48", 60"



Square 42" 4X Base- 48", 60" Available with square or radiused corners

2 Bases



Rectangle 24" X 36", 42", 48",60 ,72" 30" X 36", 42", 48", 60", 72" 36", X 42", 48", 60", 72" Available with square or radiused corners



Beanie 29.25" x 58.375"



Flair 32.25" x 59.5"

Bola

Unmatched style, familiar iconic ball glides, and a multitude of shapes and heights. Bola tables are a fun add to any space!

- HPL worksurface, 3mm PVC edge
- Powder coated steel legs
- Non-marring colorful nylon molded Ball glides or Formal glides available in coordinating colors
- Available heights: 21", 24", 27", 29"



shown with Bola Stools

ACCESSORIES

Backpack Hook







Surfboard SFB-1824



FORMAL GLIDES

- Nylon Formal Glides
- Coordinate to polypropylene shell



BALL GLIDES

- Nylon Ball Glides
- Coordinate to polypropylene shell
- Available in contrasting colors

STANDARD TOP SHAPES









Rectangle 24" x 42" 30" x 42" 30" x 48" 30" x 60" 36" x 48" 36" x 60"



Squircle 36" x 36" 42" x 42" 48" x 48" 54" x 54" 60" x 60"



Roungle 42". 48". 60"



Round 36", 42", 48", 54"



Sprocket 60"



Beanie 29.25"D x 58.4"W



Raetsel 45"D x 65"W



Flair 32.25" x 59.5"



Pick 40" x 42"



Wave 24" x 60" 30" X 60"





Rockford

Rockford's versatility is unmatched, it's many unique shapes allow for clusters when working with teams and enough space for independent study.

- HPL worksurface, 3mm PVC edge
- Powder coated steel base, inner leg is 809 Silver
- Non marring, leveling glides are standard
- Casters available
- Jr. height adjustable: 14.25" 24.25"
- Adjustable height: 22"-32"



*Note: the addition of casters will change the Jr. adjustable height range to 16.25" - 26.25" and the adjustable height range to 24"-34"









Surfboard SFB-1824

STANDARD TOP SHAPES



Round 42", 48". 60"



Square 42", 48", 60" Available with square or radiused corners



Rectangle 24" x 36", 42", 48", 60", 72" 30" X 36", 42"48", 60" 72" Available with square or radiused corners



Diamond 32" x 42" 37" X 46"



36" X 72" 48" X 72" 60" X 72"



Clover 48", 60"



Quarter Round 24/36"



Squircle 36", 42", 48", 54", 60"



Pickle 36" X 60"



Wave 32.5" X 59.5"



30" X 60"

Trap



Sprocket 60"



Beanie 30" X 60"



30" X 60"



45" X 65"



Crescent 36" X 72"



48", 60"



Cog 48" X 48" 60" X 60"



Pac Man 42", 48'




Secil 37", X 72"



Gather 36" X 72" 48" X 72"







Rockford PacMan Cluster of 4. Footprint as shown: 7' x 7'



RFP-C2728-3C Shown with TOT03 Tote.

BASE STYLES



Adjustable





Fixed Height



Junior Height



Rockford Pick Cluster of 5 Footprint as shown: 8' x 8'



TABLES & DESKS



STANDARD TOP SHAPES



Round 42", 48", 60"



Square 42", 48", 60" Available with square or radiused corners

GTX

Bold and timeless, GTX fits nicely into any decor. The family consists of tables, carrel tables and desking.

- HPL worksurface, 3mm PVC edge
- Powder coated steel leg frame
- Non marring, leveling glides are standard
- Casters available
- Heights available: 29"

CASTERS





Rectangle 24" X 48", 60", 72" 30" X 48", 60", 72" 36" X 60", 72" Available with square or radiused corners

Vector

Inconspicuous strength, and elegant lines Vector is the ultimate traditional classroom table. It's unique modesty panel, can be converted to a privacy panel.

- HPL worksurface, 3mm PVC edge
- Powder coated steel base
- Non marring, leveling glides are standard
- Casters available
- Optional convertible Modesty/Privacy panel
- Heights available: 29"







Backpack hook



Surfboard SFB-1824

Rectangle VT-C2460-29 Shown with panel in Privacy Position (left) and

STANDARD TOP SHAPES



Round 42", 48"



Square 42", 48"

Available with square or radiused corners

Square



Modesty Position (right)

Rectangle

Rectangle 24" X 36", 42", 48", 60", 72" 30" X 36", 42", 48", 60", 72" 36" X 42", 48", 60", 72" Available with square or radiused corners



GTX Desk

Bold and timeless, GTX fits nicely into any decor. The family consists of tables, carrel tables and desking.


- HPL worksurface, 3mm PVC edge
- Powder coated steel leg frame
- Modesty panel available in HPL on desk
- Non-marring, leveling glides are standard
- Casters available
- Available depth: 30"
- Available widths: 60", 72"
- Available height: 29"
- CASTERS



Anchor

Anchor desk is a suitable fixture for everything from a broadcast studio to an A.P. Biology classroom.

- HPL worksurface
- Wire management grommets optional
- · Vertical panels available in HPL, oak or maple veneer
- Powder coated steel legs
- Non marring, leveling glides are standard
- Casters available
- Available depth: 24"
- Available width: 60"
- Available height: 29"



Shown with custom logo panel

OPTIONS

WIRE MANAGEMENT





Wire Grommet







TABLES & DESKS



Valour Desk

The Valour table, defined by clean lines, and a simple leg structure, serves as the backbone for any impromptu alternative instructional zone, empowering learners to take an active role in their education.

- HPL worksurface, 3mm PVC edge
- Powder coated 2" steel post legs
- Non marring, adjustable leveling glides are standard
- Casters available
- Heights available: 27", 29"



STANDARD TOP SHAPES



Trap
22" X 33"
Square and Rounded
corners available



Triamond 21" X 30"



Rectangle 22" X 30" 22" x 36" Square and Rounded corners available



Wave 22" X 30"



4 Triamond Pod 6' X 6'



4 Wave Pod 5' X 6'



4 Rectangle Pod 5' X 6'



2 Trap Pod 4.5' X 4.5'



7 Trap Pod 7' X 7'

Vee Student Desk

Uniquely shaped, designed for stand alone desking and group clusters for in class collaboration. Vee uses the same sturdy X-style base as Vector and packs a punch with it's durability.

- HPL worksurface, 3mm PVC edge
- Powder coated steel base
- Non marring, leveling adjustable glides are standard on 2 legs, with casters on the remaining 2
- Available depth: 27-7/16"Available width: 32-29/32"
- Available height: 29"







Surfboard SFB-1824



Vee Cluster of 4 Footprint as shown: 5.5' x 5.5'



VSD-C2333-29-2C

Vee Cluster of 4 Footprint as shown: 7' x 7'

Cesar Desk

Cesar Student Desk invites work and collaboration. It's wave shape allows for configurations of larger groups, while stand alone traditional classroom seating arrangements remain an option. Whether you add a Surfboard write-on board, TOTO storage tote, backpack hook or modesty panel, this desk is here to support your educational needs.

- HPL worksurface, 3mm PVC edge
- Powder coated steel column-base and aluminum feet
- Non-marring, leveling glides are standard
- Leveler extensions available
- Casters available
- Flip top option available
- Heights available: 29", 36", 42"











Backpack Hook



Toto Tote TOT03-T29



Surfboard SFB-1824







TABLES & DESKS



JN3L-C3060L-OSFD3-36

STANDARD TOP SHAPES



24" X 60" 30" X 60"



Rectangle 24" X 60" 30" X 60"

Jane

Jane offers a generously sized worksurface, connected storage by way of cabinet or drawers available on right or left for comfort and ease of use. Mobile and available in 3 heights, Jane has what educators need in todays fast paced learning environments.

- Worksurface is HPL
- Wire management grommets are standard
- Powder coated steel leg with aluminum feet
- Cabinet is available in HPL or TFL
- Modesty panel is HPL
- Casters are standard
- Heights available: 29", 36", 42"

CABINET STYLES







Cabinet Storage



Porter X-Base

A table, a desk, or a lectern. Porter offers on-demand height adjustability by way of a pneumatic arm, and pairs with Nomad and Jane desks to provide a supplemental work surface and a home base for presenters.

- Worksurface is HPL
- Powder coated steel frame
- Non-marring, nylon leveling glides are standard
- Casters are optional

Backpack hook

• Height Adjustable: 27-1/4" -45" (glides); 29-1/4" - 47" (casters); 27-1/4" to 41-1/4" (flip-top)



MOD

Round PX26-C0030-ADJPN-4C Pneumatically adjusts from 27-1/4" - 45".



STANDARD TOP SHAPES



Crescent

For Jane



For Nomad







Square straight edge 24", 30" 36", 42"

Porter Kitspiration



Products

- (1) Porter X-Base PX26-C29/34C-ADJPN-4C
- (1) Jane Desk JN3R-C3060L-29
- (1) Hannah Task Chair HAN007

Footprint as shown is 3'D x 7'W

TABLES & DESKS

Shelby Teacher Desk

Available with multiple storage pedestals, the Shelby Teacher Desk is a flexible option for your classroom needs. Ships KD; unit hand is determined at installation.

- HPL worksurface, 3mm PVC edge
- Storage pedestal options include: open, box/box/file, file/file, tote & cupboard storage.
- Available in single or double pedestal option
- Steel post legs are powder coated
- Case is TFL or HPL
- Pencil drawer option available
- Available worksurface depths: 24", 30"
- Available widths: 54", 60"
- Available height: 29"
- Casters are standard







Backpack hook



Toto Tote TOT03-T29



Pencil Drawer



(Patron Side)



2 Box/1 File



Open Storage



2 Box/1 File

- -CSL opens left
- -CSR opens right



2 File Drawers

Shelby Teacher Desk Kitspiration

Shelby Classroom KIT

- (2) Rojon RJN-18C (1) Shelby Teacher Desk STD-C2460-29-BBF-FF
- (1) Arc Task Chair ARC-G55D42

Footprint as shown: 5' x 7'





2 Box/1 File Open Storage



2 Box/1 File Cupboard Storage -CSL opens left -CSR opens right



2 Box/1 File Toto Totes



2 File 2 Box/1 File



TABLES & DESKS





Crank Adjustment: height adjusts from 27-1/4" to 45"



Electric Adjustment: height adjusts from 27-1/4" to 47"

Porter

Easily transition from sitting to standing to increase circulation in your legs, improving concentration, posture and comfort.

- Worksurface is HPL
- Powder coated steel base (Powder coat color selection is limited)
- Non-marring, nylon leveling glides are standard
- Casters available

*Note: addition of casters adds 2" to the starting height of the adjustable range.

- Manually adjustable with a retractable hand crank
- Electric height adjustable unit available
- Height Adjustable: Crank, 27-1/4" -45" (glides);
 29-1/4" 47" (casters); Electric, 27-1/4" -47" (glides)



Flip-top manual mechanism adjusts from 27-1/4" to 41-1/4" and comes standard with casters.

Porter Desk

Height adjustable desk to increase performance, concentration, motivation and reduce back strain.

- Worksurface is HPL, 3mm PVC edge
- Powder coated steel base (Powder coat color selection is limited)
- Non-marring, nylon leveling glides are standard
- Casters available

*Note: addition of casters adds 2" to the starting height of the adjustable range.

- Manually adjustable with a retractable hand crank
- Electric height adjustable unit available
- Height Adjustable: Crank, 27-1/4" -45" (glides);
 29-1/4" 47" (casters); Electric, 27-1/4" -47" (glides)



Pencil drawer Cushion Top w/ Handle Box/File WMP361222-W-LL



Kineticos

Stand, sit, take your teaching and learning platform to the next level. Kineticos is designed for flexibility as well as on-demand adjustability. Available in Trapezoid, Boodle, and Rectilinear work surfaces; optional modesty panel, book box. Casters are standard.

- Worksurface is HPL
- Powder coated steel base (Powder coat color selection is limited)
- Casters are standard
- Pneumatic height adjustment
- Height Adjustable: Extends from 28-1/8" up to 42-1/2"





Backpack hook

BPH









STANDARD TOP SHAPES







Trap 28" x 20"

Boodle 30" x 24

Rectangle 26" x 21"

Timmy!

Classic desking offers optimal space for administrators, teachers and counselors.

- Worksurface is HPL, 3mm PVC edge
- Grommets are standard
- Side panels available in HPL or TFL
- Non-marring, nylon adjustable leveling glides are standard
- Casters available
- Height available: 29"



ACCESSORIES



Pencil drawer



Box/Box/File WMP661220-W-LL

STANDARD TOP SHAPES



Bowed 30" X 48", 60"



Rectangle 30" X 48", 60"



Left and Right Returns 20" X 36", 42



TABLES & DESKS









Best practices when selecting your circulation, reception or information desking...

Number of users?

Number of computers?

Self check in or out? If so, please provide technology spec.

Type of equipment: Technology spec for any general computers, quantity and connectivity (wireless or hardwire?)

No. of access points and building capacity?

Circ desk height

_39"_32" _ 29" _combination

Transaction top height (standard is 36" for ES/MS and 42" for HS)

What sort of things will you need to store at your desk?

Would you like for all storage to be lockable? If so, Key-alike (master key) or different?

Is circ desk _mobile or _ stationary?

Would you like for your circulation desk to be powered? If so, is there existing power that needs to be considered or do we have the ability to make electrical location suggestions?

Please provide a CAD plan that calls out exisiting power. If you do not have one we will provide a field verification document for signature within the final design packet.

Are Reference/Info/Help Desks required?



DESKS





Nomad

A versatile desk that can be used in a myriad of environments from welcome to help desks, Nomad is available curved, or straight, at sitting and standing heights, and with or without a transaction top.

- HPL worksurface, 3mm PVC edge
- Front panels and end panels available in HPL
- Welded, powder coated steel frame
- Wire management grommets are standard
- Available depth: 24", 30"
- Available widths: Curved, 75", 84"; Straight, 72", 84"
- Available work surface and transaction heights:
 29"H worksurface, with 35"H transaction
 39"H worksurface, with 45"H transaction









Hanging Pedestal



Nomad Book Return ND-40BR-MOB *Does NOT include descending book truck MCD-DBT-1824-24

Nomad Kitspiration



Nomad/Indy Products

- (2) Indy Tables IN-C1872-60CRV-29
- (2) Nomad Desks ND-75DL-MOB-WHP
- (2) Arc Task Chairs ARC-G55D43-G3
- (2) Dotti Stools DOTTI-18-G3

Footprint as shown is 11' X 11'

Welcome



Patron Side



No Transaction Top ND-75DXL-MOB Patron Side



DESKS



Interact

Security, reception, circulation, and ticket counter.

- Worksurface is HPL, 3mm PVC edges
- Vertical panels available in HPL or oak or maple finishes
- Wire management grommets standard
- Powder coated steel frame
- Non-marring, nylon leveling glides are standard
- Casters available
- Available work surface heights: 30.5"
- Available transaction height: 42"

CONFIGURATIONS



Features a 48" open desk unit with locking hanging pedestal unit. Hanging pedestal is 14.18" W





Features two (2) 36" open desk units and a six (6) drawer locking storage unit.

Sopwith Bi-Level Desk

Ideal reception desk for school, health care and offices. The Sopwith Bi-Level desk provides a spacious work surface for two and transaction top surface.

- Worksurface is HPL, 3mm PVC edges
- Full height modesty case with open bottom for wire management
- Grommets optional
- Work surface grommets accept Port electrical units
- Powder coated steel tube frames
- Non-marring, nylon leveling glides
- Worksurface height: 30"
- Transaction top height: 42"



Domino

Configure to fit your needs. Available with three sizes of right and left main units and 36" return units.

- HPL worksurface, 3mm PVC edge
- Transaction top included
- Main unit and returns are available in HPL, oak or maple
- Grommets are standard
- Depths: 30"
- Widths: 84", 96", 120"
- Available work surface height: 29"
- Available transaction height: 42"
- EDGE TYPES FOR TRANSACTION TOP



nm VC



3mm Wood

Power it up!









DMRL-C3036L-29 Return Unit Left

Return units are: 30"x 36", 42", 48"



DESKS











MLRLC3036-L Return Unit Left

Return units are: 30"x 36", 42", 48"

Milan

Configure to fit your needs, Milan is a modern design with a classic function. Available with three sizes of right and left main units and 36" return units.

- HPL worksurface, 3mm PVC edge
- Transaction top incorporated
- Main unit and returns are available in HPL, Oak or maple
- Grommets are standard
- Depths: 30"
- Widths: 84", 96", 120"
- Available work surface height: 30"
- Available transaction height: 42"

EDGE TYPES FOR TRANSACTION TOP












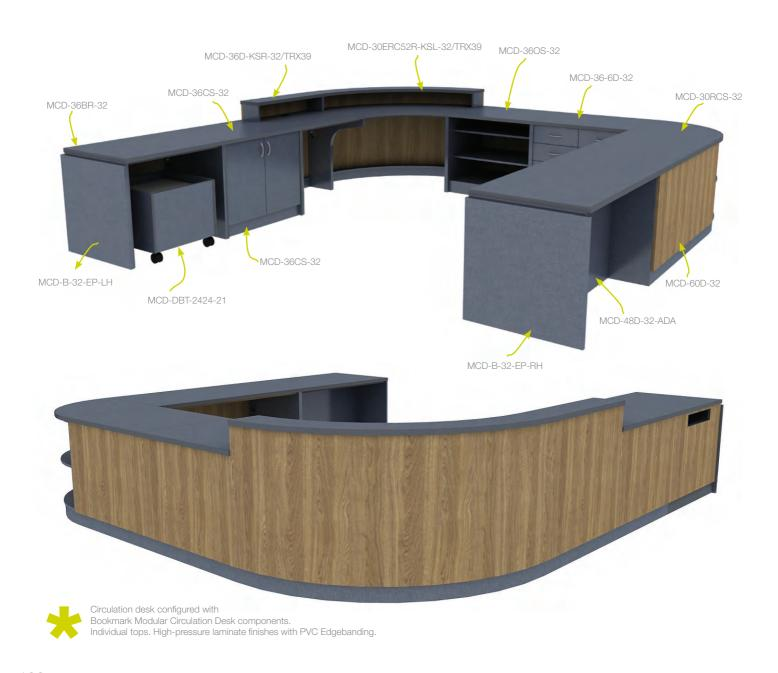


DESKS

Modular Circulation Desks

Choose from over 20 modular desk components to create a custom circulation solution that meets your unique footprint and performs to meet your specific needs.

Units ship fully-assembled for ease in installation. Desks can be specified with coordinating accents to our "designer series" bookcase end panels. Contrasting and non-contrasing HPL, oak and maple veneer and Sprayon finish options. Please visit our website at https://www.mediatechnologies.com/resources/finishes for a complete list of all standard finish options. Desks can also be configured to include an ADA Compliant desk module.







STANDARD DESIGN FACADES FOR MODULAR CIRCULATION DESKS

• To specify a design line you must include a letter indicator: no letter indicator will specify our standard Bookmark design.

Bookmark



No detail. Model Number example for Bookmark desk unit is MCD-36D-29

Keystone



A modern design using laminate inlay details and tapered end panels. Model Number example for Keystone desk unit is MCD-KS-36D-29

Malibu



A modern style design using curved end panels with laminate inlay details at top and bottom applied to the patron side of most modular units.

Model Number example for Malibu desk unit is MCD-**MB**-36D-29



Desk Shell Modules



MCD-36D



MCD-48D



MCD-72D



MCD-36D-32-ADA

Based Closed Modules



MCD-36C2DL (Hinged Left) MCD-36C2DR (Hinged Right)



MCD-36C3DL (Hinged Left) MCD-36C3DR (Hinged Right)



MCD-36CS



MCD-36CD



MCD-36COSL (Hinged Left) MCD-36COSR (Hinged Right)



MCD-36-6D

Based Cabinet Open Modules



MCD-36OSD



MCD-36OS



MCD-360S2DL (Drawers Left) MCD-360S3DL (Drawers Left) MCD-360S3DR (Drawers Right)



Corner Modules



MCD-30EFC



MCD-30ERC



MCD-30ERC-54R



MCD-30RC



MCD-30SC



MCD-30TCS



MCD-30RCS



MCD-30FC45



MCD-30TC

Terminating End Panel



 Terminating end panels are required for each exposed end of a complete desk assembly.

MCD-36-TRX

MCD-72-TRX

Transaction Tops - are Specified as Integral

MCD-30SC-TRX



MCD-30RC-TRX



MCD-30EFC-TRX



Book Return Modules



MCD-36SBR



MCD-36BR



MCD-DBT-1824-21 MCD-DBT-1824-24* ▼ MCD-DBT-2424-21 MCD-DBT-2424-24



MCD-36CBR/ DBT-2424-24



MCD-36SBR-TOP

MCD-DBT-1824-24* is for use with Nomad Book return ND-40BR-MOB

Kneespace Panels



Kneespace panels are used for ease of transition between modules.

Options

- Continuous tops may be specified
- Doors and drawers may be keyed alike or different
- Optional custom widths to meet specific project needs
- Kneespace panels
- Steel pencil drawers are available in black, and are non-locking
- Wood pencil drawers available in HPL, oak or maple veneer, and are locking

Kneespace Shell with Drawer Module



MCD-36KS

Available in 32" and 39" Heights



DESKS

Spec Desks...

are custom design solutions used on previous projects that inspired us. Many of these desks started out as "Modular desks" but needed something a little wider here and a little rounder there. You will recognize some of our examples as Malibu- and Keystone-design desks.

(Hint: those are popular).

New items are added to this category throughout the year, so the very best place to view what designs may be available is on our webpage

round corner modules, one corner with transaction top, Book

return module on one end. Continuous top.

www.mediatechnologies.com/products/desks/spec-desks.

Will one of these work for you?

* Desks are available as specified. Changes in design or materials may incur an upcharge.





The Malibu Washington Circulation Desk features (2) two 35.5"H curved ADA desk sections, a 35.5"H Center ADA section and a side 29"H Desk unit with a 9" transactions top. All units with Malibu decorative details.

www.mediatechnologies.com/product/malibu-washington-circulation-desk









CCESSORIES

TOTO TOTES

Totes suitable for use with rails or in cubbies: Toto Totes are suitable for use with rails and can be easily moved in and out of units that are provided with a pair of tote rails. Tote rails can accommodate both 3" and 6" tote sizes. Toto Totes are also suitable for use in cubbies.

These totes are not provided with lids. Totes are made of Co-polymer Polypropylene.

Under-table or in casework bracket: Pair of brackets with rails that allow totes that are suitable for use with rails to be mounted under a worksurface or on inner wall of casework.



Totes are available in 10 colors plus Translucent:





















T01 Translucent Falcon

T15

Blue Heron

Blue Wren Purple Martin Hummingbird Cardinal

T24

Oriole Goldfinch

T22 Parakeet

Rio



Do you require power and connectivity distribution?

We can help you get plugged in. We offer lots of interface options, from AC to USB to media sharing. Our **Connect** brochure is full of standard connectivity and wire management options to keep you connected.

View our Connect Brochure at: mediatechnologies.com/resources/ downloads/brochures











Surfboard Bracket SFB-TMB



Surfboard Bracket SFB-SMB







Pencil Drawer 18"W x 17"D with metal construction and nylon glide. Steel Front.



Pedestals

- Available in HPL or TFL with 3mm PVC edges
- Drawers and slides are steel
- Mobile or hanging
- Units are keyed alike
- 4 Configuration options: file/file, box/box/file, 1.5" cushion seat/box/file or hanging box/file
- PULLS APPLY TO ALL PEDESTALS



P1 Wire Pull Black And Nickel



And Nickel



P4 Standard Drawer pull Black



P5 Bar Pull



Box/Box/File WMP661220-W-LL



File/File WMP121220-W-LL



Hanging Box/File WHPS6612220



Cushion Top w/ Handle Box/File WMP361222-W-LL

Support Pedestals

- Available in HPL OR TFL with 3mm PVC edges
- Drawers and slides are steel
- Units are keyed alike
- 4 Configuration options: file/file, box/box/file, lateral file, cupboard



Box/Box/File WSS661220-W-LL



File/File WSS121220-W-LL



Lateral File/File WLF1212-LL-18-36



DISPLAY





Book Truck

- Available in HPL or TFL with 3mm PVC edges, oak, maple or Sprayon finish
- Two swivel casters and two fixed casters
- Shelf Depth: 16" • Overall Depth: 16" • Width: 34-1/2"
- Height: 43"



Steel Display **Book Truck**

- Available in HPL or TFL with 3mm PVC edges, oak, maple or Sprayon finish
- Three formed powder coated steel shelves are tilted up on each side for display
- Shelves have 6" backstop
- Four swivel casters
- Shelf Depth: 6-1/2"

- Overall Depth: 18" • Width: 34-1/2" • Height: 43"



Wood Display Book Truck

- Available in HPL or TFL with 3mm PVC edges, oak, maple or Sprayon finish
- Two shelves are tilted up on each side for display
- Shelves have 6" backstop
- Two swivel casters and two fixed casters
- Shelf Depth: 6-1/2"
- Overall Depth: 18"
- Width: 34-1/2"
- Height: 43"





DISPLA



Highrise

Offset 4-sided display cabinet offers a unique finish capability with contrasting HPLs.

- Available in HPL with 3mm PVC edges
- Offset cubicles on each face
- Four locking swivel casters
- Depth: 24"
- Width: 24"
- Heights and number of cubicles available: 38" contains 3 cubicles per side
 - 48" contains 4 cubicles per side
 - 60" contains 5 cubicles per side

Jubie

- Available in HPL or TFL with 3mm PVC edges, oak, maple or Sprayon finish
- Two adjustable shelves per side
- Four swivel casters
- Depth: 36"
- Width: 36"
- Height: 37", 48"



Boardwalk

Simple and charming mobile board book browser. * Unit holds approximately 120-160 books

- Available in HPL and TFL with 3mm PVC edges
- Features four 12-7/8"D x 12-7/8"W x 8"H browser bins
- (4) locking casters are standard
- Depth: 28"
- Width: 28"
- Height: 22", 26"



K2828BBL-26-MOB HPL Units are available with contrasting inside and outside finishes as shown.

Browser

- Available in HPL and TFL, with 3mm PVC edges
- Adjustable metal rod dividers
- Freestanding or Mobile! Concealed casters
- Depth: 18", 24"Width: 37"
- Heights available: 30", 36"
 * Overall heights: 32", 38"





Binny

- Available in HPL and TFL, with 3mm PVC edges
- Adjustable picture book dividers on bottom
- Freestanding or Mobile! Concealed casters
- Depth: 18", 24"
- Width: 37"
- Height: 36"

Cubby

- Available in HPL with 3mm PVC edges
- Fixed browser bins on top
- Storage cubbies on bottom
- Freestanding or Mobile! Concealed casters
- Depth: 30"
- Width: 44"
- Height: 34"





DISPLAY



Triad

- Available with HPL top and base have radiused corners and 3mm PVC edges
- Powder coated steel corner posts
- Three display faces are HPL slatwall
- Slatwall are 3" on center * Fits most slatwall accessories
- Three 3" casters
- Depth: 40"Width: 46"Height: 65"
- * Slatwall accessories not included

Pinwheel

- Four HPL slat wall display faces in a"pinwheel" arrangement
- Slats on 6" centers * Fits most slatwall accessories
- Four locking panel-mount casters
- Depth: 23"Width: 23"Height: 66"
- * Slatwall accessories not included



Showcase

- Hardwood construction with oak veneer faces and solid wood banding
- Display doors are two panes of 1/4" thick tempered glass that slide in aluminum U-Channels.
- Sliding glass door lock is included
- Depths: 24"Width: 36"Height: 84"



DS-2366-L-SWPDT

Bookstore

- Hardwood construction available in oak, maple or Sprayon finish
- Starter/Adder expandable
- Depths: Single Face -17"; Double Face -33"
- Widths: Starter 37"; Adder 36"
- Heights/Shelves per side: 42"/3, 60"/5







Cascade

- Hardwood construction available with oak, maple or Sprayon finish
- Double-faced
- 48"H includes 3 fixed position steel multimedia shelves per side, 60"H includes 4 fixed posion steel MM shelves per side
- Steel dividers
- Depth: 24"
- Width: 37"
- Height: 48", 60"

Naper

- Hardwood construction available in HPL or TFL with 3mm PVC edges, oak, maple or Sprayon finish
- Double faced with 5 adjustable 7.75"D shelves per side
- Optional slatwall built in to 1 or 2 end panels * Fits most slatwall accessories
- Casters available
- Depth: 30"
- Width: 36"
- Height: 60"



TDDF-3630-M-60-SW * Slatwall accessories not included





DISPLAY



Center Stage

- Available in oak, maple or Sprayon finishes
- 25"H veneer base has HPL top with hardwood banding
- Base has sloped display shelving on all sides.
- Veneer two-sided tapered top display has two sloped shelves per side and 2" cap
- Four concealed swivel casters.

Depth: 43"Width: 43"Height: 56.5"

Cake Display

- Hardwood construction available in HPL with 3mm
 PVC edges, or oak, maple, or Sprayon finishes
- 5 concealed casters
- Top Diameter shelf is 28"
- Middle and Base Diameter: 48"
- Height: 45.5"



3C-F0048-45-MOB

B3636OCT Unit shown in oak with Sprayon finish

Octagonal

- HPL top surfaces, 3 PVC edges
- Hardwood construction available in oak, maple, or Sprayon finishes
- Four open display compartments, each with one adjustable shelf
- Four slatwall display surfaces
- Eight concealed swivel casters
- Depth: 36"
- Width: 36"
- Height: 41-1/2"

Spotlight

- Hardwood construction available in oak, maple, or Sprayon
- Three sided magazine rack, holds 30 magazines
- 10 sloped magazine shelves per side
- Each side is 12"W
- 3 swivel casters
- Diameter: 20"
- Height: 48.7"H





K1818MMR

Magazine Display

- Hardwood construction available in oak, maple, or Sprayon
- Nine magazine display shelves at descending heights
- Each shelf has a clear plexiglass front retainer that allows for full display of magazine covers
- Depth: 16"
- Width: 24"
- Height: 41.5"

Magazine Rack

- Hardwood construction available in oak, maple, or Sprayon
- Five magazine shelves at descending heights
- Glides are standard
- Depth: 18"
- Width: 36"
- Height: 49"





DISPLAY



Slatwall Display Tile SWDP-HHWW

Slatwall

- Panels are 1" thick
- Slots are 3" on center and will include black PVC liner
- Mounting screws are provided
- Widths available: 48", 60", 72"
- Heights available: 36", 48", 60", 72"

Tackboard


- Core material is light density fiber board
- Wrapped in your choice of durable fabric
- 3Form Sola Felt available
- Widths available: 30", 36", 42", 48", 60"
- Heights available: 24", 30"



Tackable Fabric Wrapped Acoustic Board STTAB-HHLL

Markerboard

- Dry Erase marker board
- Widths available: 48", 72", 96"
- Heights available: 48"



Elements Markerboard



Lego® Display Tile


Lego® Wall

- Available in blue, green and grey
- Attaches to wall using provided Z clips
- Widths available: 48", 60"
- Heights available: 36", 48"



TECH CARTS & LECTERNS









TECH CARTS & LECTERNS



Stowaway

- High pressure laminate work surface, 3mm PVC edge
- Panels available in TFL and HPL
- Cabinet, Box/File, or Open Storage
- Vented powder coated steel front panel
- Powder coated square steel tube frame
- Available with or without pull out surface
- Wire management grommet is standard
- Casters are standard
- Depth: 28"
- Width: 18"
- Height: 42"

EDGE TYPES





Box/File Drawers, Storage Cabinet or Open Storage

Choose right or left hand pull out to expand work area or omit the pullout all together!



PCRO-1842-MB



PCRD-1842-MB



PCR-1842-MB

Expandable pull-out work areas.

Conciérge

- High pressure laminate work surface, 3mm PVC edge
- Panels available in TFL, HPL, or veneer finishes
- Decorative vented powder coated steel locking back
- Powder coated square steel tube frame
- Wire management grommet is standard
- Casters are standard
- Depth: 28" • Width: 32"
- Height: 42"











CASTERS



Samson

- Two high pressure laminate work surfaces, 3mm PVC edge
- Panels available in TFL, HPL, or veneer finishes
- Decorative vented powder coated steel locking back
- Powder coated square steel tube frame
- Wire management grommet is standard
- Casters are standard
- Depth: 28"
- Width: 32"
- Height: 33"-42"

Adjustable height upper surface!









EDGE TYPES









CASTERS





TECH CARTS & LECTERNS



Belvidere Lectern

- HPL worksurface, 3mm PVC edge
- Panels available in TFL or HPL
- Wire management grommet
- Locking casters are standard
- Depth: 26"
- Width: 42"
- Height: 39"



Elector

- High pressure laminate work surface, 3mm PVC edge
- Panels available in TFL, HPL, or veneer finishes
- Open storage with locking cabinet
- Wire management grommet and pencil stop
- · Concealed casters are standard
- Depth: 20"
- Width: 26.5"
- Height: 48"











HP-E2824O-42-4C shown with optional microphone

Hannibal

- HPL worksurface, 3mm PVC edge or veneer with wood edge
- HPL with 3mm PVC or veneer cabinet with wood edges
- Cabinet doors with metal accent
- · Vertical chase and grommet for wire management
- 6P (six AC outlet) Power strip included
- Pencil and paper stop
- Powder coated steel base
- Locking casters are standard
- Depth: 24" • Width: 28" • Height: 42"
- EDGE TYPES
 - Wood
- CASTERS
- Twin Wheel
- OPTIONS
- 18" Podium Gooseneck Microphone and Shock mount
- 18" Gooseneck Podium Light

Customize with your organization's logo!





TECH CARTS & LECTERNS



The Dreamer

Adjustable work surface, peg boards for tools, a marker board display for planning and brainstorming, with the option to add power, Toto Totes, and Surfboards this cart has exactly what you need.

- HPL adjustable height worksurface, 3mm PVC edge
- Powder coated steel base
- Locking casters are standard
- Depth: 25"Width: 28"
- Height: 42"

Dreamer Kitspiration



Products

- (1) Dreamer DRM-C2468-42-MOB
- (1) Full Time Round FTD-20-5C
- (5) Engage Chairs ENAW-3035-4D
- (3) Forum Work Tables FRM-C0018E-26

Footprint as shown is 11' x 9.5'

Surfboard Cart

Surfboard Cart is designed to hold four (4) Surfboard Marker Boards each on the front and rear faces. Each side bracket can hold up to 5 Surfboard Marker Boards each. Total capacity is 18 Surfboard Marker Boards.

- Base shelf and angled face panels are 1" thick HPL with 3mm PVC edges
- Each angled panel has a powder coated steel metal ledge
- Powder coated steel frame with flat metal top panel
- Steel frame is fitted with heavy duty swivel locking casters
- Depth: 25"
- Width: 28"
- Height: 42"





5S Cart

Perfect for Maker and Shop spaces. Sort, Set in Order, Shine, Standardize, Sustain and Succeed with this handy cart for your Kaizen approach.

- HPL worksurface with 3MM PVC
- HPL or TFL construction with 3MM PVC edges
- Structural Side full-height panels
- Backwall display space
- Cupboard storage and open storage
- Optional peg board, or markerboard back
- Grommets are standard
- Locking casters are standard
- Depth: 25"
- Width: 28"
- Work Surface Height: 42"
- Overall Height: 78"















Bookmark

- Oak or maple veneer case
- 6 oak finishes, 7 maple finishes, 12 Sprayon finishes
- Matching back included
- Starter-Adder configuration
- Single & double faced
- Base shelves are always wood, adjustable shelves available in wood or steel
- 4" toe kick
- Straight in-line and mobile options
- Ships knocked down



Benchmark

- HPL or TFL case, with 3mm PVC edges
- Many HPL and TFL finish options
- HPL Construction includes TFL back HPL backs available as an upgrade
- Starter-Adder configuration
- Single & double faced
- Shelves available in HPL, TFL or steel adjustable shelves
 Base shelf will match adjustable shelves
- Steel shelves available in 19 powder coats
- 4" toe kick
- Straight in-line and mobile options
- Ships knocked down



31 Series

- 6 Oak or 7 maple finishes, HPL or TFL end panels, top and toe kick
- Steel frame construction available in 19 powder coats
- Open back
- Starter-Adder configuration
- Single & double faced
- Steel shelves available in 19 powder coats
- Straight in-line and mobile options
- 2.5" toe kick
- Ships knocked down

Roundhouse

- HPL and TFL case available
- 6 oak, 7 maple, and 12 Sprayon finishes available
- Starter-Adder configuration for free-standing units
- Double faced
- Adjustable wood shelves
- Continuous base and top for mobile unit
- Freestanding unit ships knocked down
- Mobile unit ships assembled



Drift

- HPL or TFL with 3mm PVC edges
- 6 oak, 7 maple, and 12 Sprayon finishes available
- Veneer, high-pressure laminate or steel back Straight units have matching backs or steel
- Curved units TFL can only have steel bases
- Many finish options and 19 powder coats
- Single with shelves on concave or convex side
- Double faced with steel back
- Wood shelves
- Mobile
- Connecting magnets and handles optional
- Mates with other Drift straight storage units
- Curved seating can nest in/on curves



transition

• Consider our track-mounted shelving View transition products here: https://www.mediatechnologies.com/product/transition-components

Designer Lines End Panels

- · Adds a beautiful wood detail theme to your space
- Available for wood veneer 21-, 31- and 91-Series Bookcases
- For single-and double-faced starters
- These go perfectly with Designer Lines Modular Circulation Desk components and Designer Lines end panels for cantilever shelving.



V21-4224 Bookmark



V**22**-4224 Malibu



V**23**-4224 Metro



V**26**-42 Twist



V**27**-4224 Lexington



V28-4224 Charleston



V**29**-4224 Heritage



V**44**-4224 Puzzle Applique

Starter & Adder Construction



Metro Initial Starter Unit

Initial starter unit comes with two designer end panels. When adding to a run, removal of one designer panel is required to finish the end of a run with a designer panel.



Metro Starter

Bookmark Adder

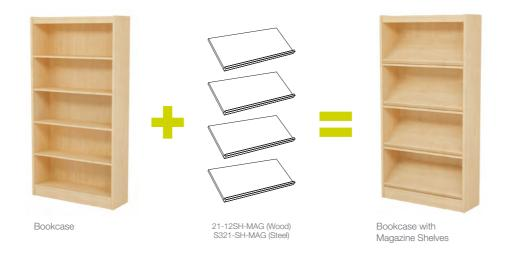
Starter and adder units allow you to create a long run of shelving.

Starter units are specified according to designer or product line; adder units for all Bookmark shelving product lines are specified as series 21 and use the same un-detailed intermediate panel. The end of the shelving run is completed with the installation of the removed designer end panel.

Adding Magazine Shelving

How to Order a Bookcase with Magazine Shelves

- 1. Order your Bookcase.
- 2. Order the Number of Magazine Shelves you need.
- 3. Arrange and Space your Bookcase Shelves and Install your Magazine Shelves (you may need to remove a shelf).



What is a continuous top?

In a typical shelving run, the tops are in-between the vertical panels. The optional continuous top creates a smooth continuous surface.

Optional Continuous Canopy Tops: Optional continuous tops are 1-1/4" thick three ply construction, with a .050" laminate face, engineered wood core and a phenolic backer sheet. The common top is banded on all exposed sides with 1/8" solid hardwood. Top is replaced with box frame.

Continuous tops are not available for Benchmark or 31-Series bookcases.







Continuous Top (option)



Bookmark 21- Series

Bring the beauty of premium oak or maple veneer and the superior craftsmanship of Bookmark bookcases to your library or media space.

- Available in 6 oak finishes, 7 maple finishes
- Available in 12 Sprayon finishes. Sprayon finishes are lacquer colors.
- Veneer core shelves and valance are standard
- Adjustable steel, wood, magazine, picture book options
- Continuous tops available
- End panels are pre-drilled for optional leveling glides
- Design Line end panels available
- Starter/Adder construction to create longer runs of shelving
- Single and double faced units available
- 4" Toe kicks
- Double faced mobile units available 42" and 48" heights
- Available shelving heights: 30", 36", 42", 48", 60", 72", 84", 90"
- Available picture book shelving hieghts: 30", 36", 42", 48", 60", 72"

V21-7212 Single Faced Unit

Starter-Adder Configurations for Extended Runs



Starter V21-4212



Adder V21-4212**A**



Single faced, freestanding Bookmark toe is assembled with a box frame.



Box frame toe assembly is standard. Toe for mobile units ships assembled.

Examples of Bookmark Units



V21-7212 Single Faced



V21-4224 Double Faced



SB21-7212 Steel Shelvina



V21-7212 + (4) 21-12SH-MAG Wood Magazine*



SB21-7212 + (4) S321-SH-MAG Steel Magazine*



V21-4224P Wood Picture Book



SB21-4224P Steel Picture Book





Benchmark 11-Series

Designed and engineered for value, Benchmark shelving creates stylish accents with the addition of optional colored laminate and or powder coated steel shelves.

- Available in HPL, and TFL
- Veneer core shelves and valance are standard
- Steel, wood, magazine, picture book options
- End panels are pre-drilled for optional leveling glides
- Starter/Adder construction to create longer runs of shelving
- Single and double faced units available
- Double faced mobile units available 42" and 48" heights
- Available shelving heights: 30", 36", 42", 48", 60", 72", 84", 90"
- Available picture book shelving hieghts: 30", 36", 42", 48", 60", 72"



Starter-Adder Configurations for Extended Runs



H11-3010 Starter



H11-3010A Adder

Starter and adder units allow you to create a large run of shelving. Individual adjustable shelves available for all units.



Benchmark mobile toe frame is factory assembled.



Single faced, freestanding Benchmark toe is assembled with two z-brackets per toe kick.

Examples of Benchmark Units



H111-6010 Single Faced



H11-4220 Double Faced



SB21-7212



V21-7212 + (4) 21-12SH-MAG Wood Magazine*



SB21-7212 + (4) S21-SH-MAG Stool Magazino*



V21-4224P Wood Picture Book



SB21-4224P Steel Picture Book





)()KCASES

31-Series

A contemporary alternative to traditional wooden bookcases. 31 Series offers a clean "see through" look, the beauty and versatility of wood end panels and exceptional strength and rigidity.

- Available in 6 oak finishes, 7 maple finishes
- Available in 12 Sprayon finishes. Sprayon finishes are lacquer colors.
- Steel, magazine, picture book options
- End panels are pre-drilled for optional leveling glides
- Design Line end panels available
- Starter/Adder construction to create longer runs of shelving
- Single and double faced units available
- Double faced mobile units available 36", 42" and 48" heights
- Available shelving heights: 30", 36", 42", 48", 60", 72", 84", 90"
- Available picture book shelving hieghts: 30", 36", 42", 48", 60", 72"





31-Series mobile toe frame is factory assembled.



Single faced, freestanding 31-Series toe is assembled on front of unit.

Extended Runs

Starter-Adder Configurations for



31-4212 Starter



31-4212A Adde

Starter and adder units allow you to create a large run of shelving. Individual adjustable shelves available for all units.

Examples of 31 Series Units





31-4224









*Magazine Shelves are sold and added separately.

31-4226-MOB-TAP Double faced tapered shelving

31-4212P

31-4224P

31-4224+ S321-10SH-MAG Steel Multimedia*

31-4224 + (4) S321-SH-MAG Steel Magazine*

31-7212 + (4) S321-SH-MAG Steel Magazine*







Enhance the versatility of your shelving with our offering of useful shelving options. Protect the contents of your shelf unit with glass or wood doors. Create merchandising or display areas with the addition of Slatwall or Tackboard to your end panels. Our assortment of wood and steel shelf accessories and additions help you accommodate all types of content. Shelving accessories are available for Bookmark (21), Benchmark (11) and 31-Series shelving lines.









Glass Front

Doors

Tack & Slatwall *End panels shown are added to the exterior, we prefer constructing with integral slatwalls.

End Panel Display









DISP -4724 DISP_-4124


Standard Wood Shelves

Steel Shelves

Sliding Book Support

Sliding Book Support





Wood Picture Book



11-12SH-PB-DIV 21-12SH-PB-DIV

Wood Picture Book Divider

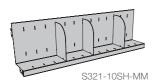


Steel Picture Book



S321-12SH-PB-DIV

Steel Picture Book Divider



Steel Multimedia

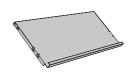


S321-10SH-MM-DIV

Steel Multimedia Divider




Wood Pivoting Mag. Shelves



S321-12SH-MAG

Steel Pivoting Mag. Shelves

HOW TO ORDER A BOOKCASE WITH MAGAZINE SHELVES



Order your Bookmark **Bookcase**

Arrange and Space your Bookcase Shelves and **Install your Magazine Shelves** (you may need to remove a shelf)

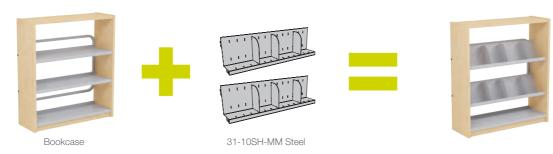


Order your 31-Series **Bookcase**

Order the Number of Magazine Shelves you need

Arrange and Space your Bookcase Shelves and **Install your Magazine Shelves** (you may need to remove a shelf)

HOW TO ORDER A BOOKCASE WITH MULTIMEDIA SHELVES



Order your 31-Series **Bookcase**

Order the Number of Multimedia Shelves you need **Remove Bookcase Shelves and Install your Multimedia Shelves**



OKCASES

Roundhouse 91-Series

The beautiful sweep of Roundhouse curved wood shelving can help to create unique and interesting spaces in your media space.

- Available in HPL, TFL, and oak or maple finishes
- · Veneer core shelves are standard
- Steel, wood, magazine, picture book options
- End panels are pre-drilled for optional leveling glides
- Design Line end panels available
- Starter/Adder construction to create longer runs of shelving
- Single & double faced units available
- Double faced mobile units available 42" and 48" heights
- Available heights: 30", 36", 42", 48", 60", 72", 84", 90"
- Available picture book shelving heights: 42", 48", 60"



DESIGNER LINES



Bookmark

Malibu



Lexington



Charleston



Metro



Twist



Heritage



Puzzle Applique




V44-4224

Mobile Roundhouse

- Roundhouse Mobile bookcases consist of a starter, wedge adder and an adder as a single unit with a
- curved continuous top and a curved continuous base
 Convex shelves on one side, concave shelves on the other side. Back panels are straight and offer varying depths
 Starter and adder units are double-faced
 Wedge adder is single faced.
 Available in 42" and 48" heights











Drift Concave

Drift Single- and Double-Faced Curved Mobile Shelving units provide adaptability when reconfiguring your space as well as unexpected design elements thanks to a plethora of sizes, accessories and finish options.

- Available in HPL or TFL with 3mm PVC edges and veneer
- Backs are available in HPL, TFL, or powder coated steel
 * TFL single faced units will receive a steel back.
- 75mm casters are standard
- The footprint of each single faced Drift Curved Shelving unit is an 18" deep, 60 degree section of a 72" radius circle.
- Double-faced Drift Curved Shelving is 24" deep and has shelving on both sides. Double-faced shelving always receive steel backs.
- Available heights: 30", 36", 42", 48"
- Optional handles and magnets (to specify add "H" after DFTS for handles and magnets i.e. DFTSH)





DFT-4818V-M-MOB Single faced with HPL back

Drift Convex

- Available in HPL or TFL with 3mm PVC edges and veneer
- Backs are available in HPL or TFL, or powder coated steel
- 75mm casters are standard
- The footprint of each single faced Drift Curved Shelving unit is an 18" deep, 60 degree section of a 72" radius circle.
- Double-faced Drift Curved Shelving is 24" deep and has shelving on both sides.
- Available heights: 30", 36", 42", 48"
- Optional handles and magnets (to specify add "H" after DFTS for handles and magnets i.e. DFTSH)



Drift Straight

Straight Drift units mate with convex, concave and additional straight Drift units to create interesting mobile shelving runs. Our powder coat options are available for perforated steel back units. Optional connecting magnets and top handles available.

- Available in HPL or TFL with 3mm PVC edges and veneer
- Backs are available in HPL or TFL, or powder coated steel
- 75mm Casters are standard
- Available depths:18", 24"
- Available widths: 42"
- Available heights: 36", 42", 48", 54", 72"
- Optional handles and magnets (to specify add "H" after DFTS for handles and magnets i.e. DFTSH)



DFTSH-42-4218S-OCB-L-MOB *Shown with connecting magnets and handles

Model Number Example:

DFTSH-42-4218S-OCB-L-MOB Drift Handles Dimensions Open Cubicle Storage Steel Height Straight HPL





Drift Picture Book

- Available in HPL, 3mm PVC edges
- 4 adjustable shelves on each side
- Attached curved steel support at the rear of the shelf supports the Picture Book Divider panels
- Picture book dividers are available in HPL with clear coated edges
- Available heights: 42", 48"
- Optional handles and magnets (to specify add "H" after DFTS for handles and magnets i.e. DFTSH)



Drift Straight Picture Book

- Available in HPL, 3mm PVC edges
- 4 adjustable shelves on each side
- Picture book dividers are available in HPL with clear coated edges
- Available heights: 42", 48"
- Optional handles and magnets (to specify add "H" after DFTS for handles and magnets i.e. DFTSH)







media technologies

STORAGE

Drift Storage Solutions

Utilize every storage space you can as your supply of instructional materials and the number of pupils in your class expand. Finding innovative, adaptable, and useful storage solutions that satisfy the demands of both teachers and students is even more crucial. With mobile storage cabinets, storage cubbies, tote trays, and more, mediatechnologies' Drift offers a scalable and all-inclusive approach to organizing learning resources in both TFL and HPL – including markerboard. Optional magnets and handles are ideal when mating with Drift shelving.

Learning Curve

- Available in HPL or TFL with 3mm PVC edges
- Matching wood back
- Optional markerboard back panel
- Adjustable shelves
- 100 mm Casters are standard
- Depths:18"
- Available widths: 60"
- Available heights: 30", 36", 42"
 NOTE: Totes sold seperately



DFT-60-3618X**TOT**-L-MOB

Tote Storage

- Available in HPL or TFL with 3mm PVC edges
- Matching wood back or powder coated steel
- Optional Lego® back panel
- Adjustable shelves
- 75mm Casters are standard
- Depths:18"
- Available widths: 42"
- Available heights:
 - 36"H (24) TOT03 totes or (12) TOT06 totes
 - 42"H (30) TOT03 totes or (15) TOT06 totes
 - 48"H (36) TOT03 totes or (18) TOT06 totes
 - NOTE: Totes sold seperately
- Optional handles and magnets (to specify add "H" after DFTS for handles and magnets i.e. DFTSH)



DFT-42-4818S-**TOTO**-MOB with Lego® back



Open

- Available in HPL or TFL with 3mm PVC edges
- Matching wood back or powder coated steel
- Adjustable shelves
- 75mm Casters are standard
- Depths: 18", 24"
- Available widths: 36", 42"
- Available heights: 30", 36", 42", 48", 54" and 72"H (single faced)
- Available heights: 30", 36", 42", 48", and 54"H (double faced)
- Optional handles and magnets (to specify add "H" after DFTS for handles and magnets i.e. DFTSH)

Cupboard

- Available in HPL or TFL with 3mm PVC edges
- Matching wood back
- Adjustable shelves
- 75MM Casters are standard
- Depths:18", 24"
- Available widths: 36"
- Available heights: 36", 42", 48", 54" and 72"H (single faced)
- Optional handles and magnets (to specify add "H" after DFTS for handles and magnets i.e. DFTSH)



DFT-36-4218S-**CS**-LL-MOB



"Binford"

Optional magnets (to specify add "H")

Combination

- Available in HPL or TFL with 3mm PVC edges
- Matching wood back or powder coated steel
- 75MM Casters are standard
- Depths:18", 24"
- Available widths: 36"
- Available heights: 42",48"



DFT-36-4224S**-OCS**-LL-MOB

Optional handles and magnets (to specify add "H" after DFTS for handles and magnets i.e. DFTSH)



Drift Floating Classroom Storage

- Available in HPL or TFL with 3mm PVC edges
- Felt Tackboard or Markerboard Options
- Adjustable shelves
- 100mm Casters are standard
- Depths: 24"
- Available widths: 38", 52"
- Available heights: 48", 60"
 NOTE: Totes sold seperately

Accessories







WIRE WRAP



TOTES



SURFBOARD



DFTC-52-6028D-OS-L-MOB Cubby Storage



Handle is Standard

Classroom Side



DFTC-52-4828D-TOT-L-MOB 52"W x 48"H



DFTC-52-6028D-TOT-L-MOB 52"W x 60"H



DFTC-38-6028D-TOT-L-MOB 38"W x 60"H

Teacher Side



DFTC-52-4828D-TOT-L-MOB-F1 52"W x 48"H



DFTC-52-6028D-TOT-L-MOB-F1 52"W x 60"H



DFTC-38-6028D-TOT-L-MOB-F1 38"W x 60"H

Drift Ideaboard

- Available in HPL or TFL with 3mm PVC edges
- Back: can be felt or markerboard Front: half above storage is always markerboard Front: below markerboard: can be open or tote storage Side: open adjustable shelving only
- Totes sold separately (14) 3" totes, (6) 6" totes or a combination of the two
- Steel Handle is Standard
- 100mm casters are standard
- Depths: 20"
- Available width: 28"

NOTE: Totes sold seperately



DFTI-28-7220-TOT-LF1-MOB Tote Storage, Felt Back Shown with Surfboard Accesory

Accessories







Each side comes standard with 2 Adjustable Shelves





DFTI-28-7220-OS-LF1-MOB Open Storage, with Felt Back





Rubix Mobile Storage Collection

This adaptable, transportable storage solution makes it simple for teachers to organize, store, and distribute educational resources. The reinforced bottom and powder-coated metal frame of The Rubix Collection make it a durable, high-capacity, portable storage option. One of the most adaptable storage alternatives on the market today, Rubix is offered in over a hundred distinct HPL, TFL, or veneer combinations, 19 powder coat possibilities, numerous widths and heights - both exposed and concealed fronts. Adjustable shelves, totes, whiteboard panels, Lego® panels, locks, and hidden hinges are additional features.


Psst... The breadth of line mimics mediatechnologies® Definitions line making the two a perfect pair in environments where you need both mobile and static storage solutions.

Rubix Accessories

A World of Finishes...

Yeah, we can finish your Rubix cabinet just how you want it - HPL, TFL, veneers and custom graphic laminates. But did you know that we can go way beyond simply "markerboard" when it comes to functional finishes?

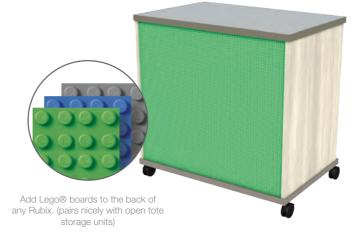
*Except where indicated, all model number are shown at 18"D with melamine finish. High-pressure laminate finish is also available.





Have doors, sides or backs made with markerboard material. If the top of your cabinet is working-height you can have a markerboard top as well.







Speak volumes, add a tackboard to your cabinet to really get your point across.







Open

Open storage allows for easy access to books and supplies.

- Top is available in HPL with 3mm PVC
- · Case available in TFL, HPL, and veneer
- Powder coated steel frame
- 75mm casters are standard*
- Depths: 18", 24"
- Widths: 36"
- Heights: 29", 36", 42", 54", 72"
 54"H & 72"H receive 100mm casters



Cubicle

Open cubicle storage allows for easy access to composition notebooks, and works well as mailboxes for faculty.

- Top is available in HPL with 3mm PVC
- · Case available in TFL, HPL, and veneer
- Powder coated steel frame
- 75mm casters are standard*
- Depths: 18", 24"
- Widths: 36", 48"
- Heights: 29", 36", 42", 72"
 54"H & 72"H receive 100mm casters





OCB15-3636-18-MB-T Fixed Cubicle Storage 24"D also available



OCB18-3642-18-MB-T Fixed Cubicle Storage 24"D also available



OCB10-3672-24-MB-T Open Cubicle Storage

open storage

Open Tote

Open tote storage allows for easy access to individual student items that cannot be stored at desks, or projects intended to stay in the classroom.

- Top is available in HPL with 3mm PVC
- Case available in TFL, HPL, and veneer
- Powder coated steel frame
- 75mm casters are standard*
- Depths: 18", 24"Widths: 36",48"
- Heights: 29", 36", 42"



TOTOS3629-18-MB-T
Tote-Rail Storage with Open Storage
* Totes and rails sold seperately



Locker

Locker storage comes standard with book bag/coat hooks. Cubbies below house student shoes neatly in the classroom.

- Top is available in HPL with 3mm PVC
- Case available in TFL, HPL, and veneer
- Powder coated steel frame
- 100mm casters are standard
- Depths: 18", 24"
- Widths: 48"
- Heights: 54"





Drawer

Drawers available in two heights and depths.

- Top is available in HPL with 3mm PVC
- Case available in TFL, HPL, and veneer
- Powder coated steel frame
- 75mm casters are standard

Depths: 18", 24"Widths: 36"


• Heights: 36", 42"

Cupboard

Cupboard storage is available on open storage, cubicle storage and credenza style storage.

- Top is available in HPL with 3mm PVC
- · Case available in TFL, HPL, and veneer
- Powder coated steel frame
- 75mm casters are standard*
- Depths: 18", 24"
- Widths: 36",48", 60", 72"
- Heights: 29", 36", 42", 54", 72"
 54"H & 72"H receive 100mm casters





Wardrobe

A great addition to offices, lounges, and classrooms. Wardrobe storage provides a personal mobile storage unit for staff members.

- Case available in TFL, HPL, and veneer
- Powder coated steel frame
- 100mm casters are standard







Cupboard & Open

Cupboard and open storage combinations available in two depths, multiple widths and heights.

- Top is available in HPL with 3mm PVC
- · Case available in TFL, HPL, and veneer
- Powder coated steel frame
- 75mm casters are standard*
- Depths: 18", 24" • Widths: 60", 72" • Heights: 29", 36"
 - 54"H & 72"H receive 100mm casters







CSOS7229-18-MB-TT Cupboard Storage with Center Open Storage 24"D also available



OSA6036-18-MB-T Open Storage 24"D also available



OS6036-18-MB-T Open Storage 24"D also available

Cupboard Storage with 2 Lateral File

24"D also available

Cupboard & Lateral Drawer

Cupboard and drawers storage combinations available in three heights.

- Top is available in HPL with 3mm PVC
- · Case available in TFL, HPL, and veneer
- Powder coated steel frame
- 75mm casters are standard*
- Depths: 18", 24"
- Widths: 36", 60", 72"
- Heights: 29", 36", 72"

54"H & 72"H receive 100mm casters



Cupboard & Tote

Cupboard and tote storage combinations available in one height.

- Top is available in HPL with 3mm PVC
- Case available in TFL, HPL, and veneer
- Powder coated steel frame
- 100mm casters are standard
- Depth: 24"Width: 36"Height: 72"



CS1013672-24-MB-1 Cupboard Storage with Tote-Rail Storage



E-WALL

eWallTM Special Purpose Cabinets are flexible, space-saving solutions. They combine storage space and whiteboard instruction space providing a net space savings for any instruction environment. eWalls are available in a variety of sizes to accommodate any environment.

These units can be customized with any combination of base, wall and tall cabinets and tiles. The integrated whiteboard tiles slide to the side to reveal more available space.

Definitions eWall™ cabinets are available in 20" and 24" depths.

Track-mounted cabinets are available in 14", 20" and 24" depths.



BCSD-002
TV shown with Markerboard open
*TV & mount not included



- Cabinets feature 3/4" engineered wood side panels, sub tops, vertical dividers and shelves. Base cabinet bottoms and all adjustable shelves over 36" in length are 1" engineered wood.
- Full Extension Drawers
- Shelves adjustable on 1-1/4" increments.
- 3-knuckle (commercial grade 1), 5-knuckle (commercial grade 1), concealed and piano hinges available.
- Lock option available
- Box and front finish available in melamine, high pressure laminate, oak or maple veneers.
- Box edge is .5mm PVC
- Front edge is 3mm PVC for laminates or 3mm Wood for veneers.











BCS-001
Base Cupboard Storage with Marker Boards



BCSD-001
Base Cupboard and Base Drawer Storage with
Markerboards
Note: -002 model has open interior for TV mount
"TV & mount not included



BCSD-001
Base Cuboard and Base Drawer Storage with Markerboard
Note: -002 model has open interior for TV mount
"TV & mount not included"



Above and Below: These custom configuration eWalls provide tablet charging, wardrobe, drawer storage. teacher desk docking, flat screen TV mounting panel, cupboard storage, shelf storage, visual display and tack boards all-in-one space-saving unit (kitchen sink sold seperately).







TOTO TOTES

Totes suitable for use with rails or in cubbies: Toto Totes are suitable for use with rails and can be easily moved in and out of units that are provided with a pair of tote rails. Tote rails can accommodate both 3" and 6" tote sizes. Toto Totes are also suitable for use in cubbies.

These totes are not provided with lids. Totes are made of Co-polymer Polypropylene.

Under-table or in casework bracket: Pair of brackets with rails that allow totes that are suitable for use with rails to be mounted under a worksurface or on inner wall of casework.

Totes are available in 10 colors plus Translucent:



Totes may be oriented Narrow or Wide.





OSCAR

Oscar is an attractive and very durable enclosure for trash and recycle receptacles. The sturdy laminate panels are banded with 3mm PVC and feature a full-width door with recessed door handle, lock and locking swivel casters. Oscar models are available with high-pressure laminate or solid surface tops. The 48"H model features a trayshelf.

- Side panels and sub top are particle board construction with high-pressure laminate on both sides with 3mm PVC banding on exposed edges.
- 1" x 1" 18-gauge steel U-frame is fastened near the bottom of the cabinet assembly with 1/4-20 35mm bolts.
- Door panel is particle board construction with high-pressure laminate on both faces and 3mm PVC banding on all edges and a recessed door pull. Door is hung on concealed hinges.
- Top surface and Trayshelf (on 48"H models) are 7/8" particle board construction with .050" high-pressure laminate top and .030" phenolic backer. Solid surface top is also available. 12" diameter opening is centered in the top surface and fitted with a 12" stainless steel liner ring.
- Two (2) black 75mm twin nylon locking swivel casters are mounted to the bottom of each end panel with caster U-brackets.



Available with or with out tray shelf, and with a Solid Surface top finish.



RCP-303036-L-4C Depth: 30" Width: 30" Height: 36"



RCPS-303048-L-4C Depth: 30" Width: 30" Height: 48"





Suggested Receptacles (not included):

The Oscar Trash Receptacle enclosure is designed to accept:

- RUBBERMAID BRUTE 32 GALLON with DOLLY or equivalent
- RUBBERMAID BRUTE 44 GALLON (no DOLLY) or equivalent



	ex
	しく

		FOIUITI WOIK	40, 49	Tables a Desire. Libra	ı y
\mathbf{H}	X	Full Time Halfback	30, 31	Downtown	83
		Full Time Quaterback	29	GTX Community	84
Seating: Chairs, Stools		Full Time Ottoman	28	Kirby	85
& Benches	,	Pocket Lounge	54	Nomad Table	86, 87
Arc	5	Pocket Cafe	54	Zip	84
Bella	14	Shirley	52, 53		
Bola	6, 7	Wink	38, 39	Tables & Desks:	
Bola Bench	18		00,00	Presentation	
Blox	42	Privacy: Walls, Carrels,		Cirrus Curve	91
Blox Go-Cart	43	& Nests		Crayon	89
Blox Mobile Cart	43	Bookmark Media Carrels	59	Drift	90
Bookstack Seat	21	Cabana	61	Indy	90
		Classroom Media Carrels	58		
Carlo	17 20	GTX Carrel Table	60	Tables & Desks: Tech	<i>Ջ.</i>
Drift Bench		The Nest	62, 63	Makerspace	α
Dotti Stool	15	THE NEST	02,00	Cirrus	92
Duo Connector	24, 25	Tables & Desks:		Cirrus Computer	92
Duo Ottoman	24	Occasional		Cirrus Esports Console	102, 103
Forum Bench	18	Classica	70	Edison	97
Fred	40	Cesar	71	Science	96
Gizmo	19	Derby	71	SST	96
Groot	19	Duo Coffee Table	68, 69	Stellar	95
Hannah	8, 9	Duo Connector Table	68	WCT	93
Heritage	15	Forum Coffee Table	66	Work+Box Dock	100
Jumbles	41	Forum Side Gig Table	66		
Muffin Top	40	Forum Work Table	66	Work+Box Lite	101
Nessie	22, 23	Full Time Ottable	67	Work+Box Island	98, 99
Platform	15	Metro	70	Work+Box Plank	101
Push Pop	16	Orbit	71	Z Table	94
Rocky	18	Vector	70	T.I. 0.D. I	
Rojon	17	Vector	70	Tables & Desks:	
Romak	13			Classroom	445
Shroom	40	Tables & Desks:		Anchor	115
Shelby	10, 11	Multipurpose		Bola	111
Smile	5	Column Wraps	78	Cesar	106, 107
Toadstool	16	elements counter	79	Cesar Desk	117
		Grootable	73	Derby	108, 109
Coating Ottomono		Malibu	72	Eclipse	110
Seating: Ottomans, Booths, & Lounge		Milestone	76, 77	GTX	114
Ad Lib	44-47	Orbit	74	GTX Desk	115
		Peadique	72	Jane	118
Deuce Lounge	51 51	Valour	75	Kineticos	123
Deuce Cafe	51		-	Porter	119
Duo Cofo	50	Tables & Desks: Library		Rockford	112, 113
Duo Cafe	50	Bookmark	81	Shelby Teacher Desk	120, 121
Engage	34-36	Metro	81	Timmy!	123
Engage Jr.	37	IVIGU U	ΟI	Vector	114
Forum Relax	48, 49			Valour Student Desk	116

Forum Work

Tables & Desks: Library

48, 49

Vee Student Desk	117	Tech Carts & Lecterns			
Desks: Welcome &		5s Cart	157	Inde	X
Reception		Belvidere Lectern	154		
Domino	129	Concierge	153		
Interact	128	Elector	154	Storage: Rubix Mobile	182, 183
Milan	130, 131	Hannibal	155	Storage Collection	103
Modular Circulation Desks	132 -135	Samson	153	Storage: Open Storage	
Nomad	126, 127	Stowaway	152		104
Sopwith Bi-Level Desk	128	Surfboard Cart	157	Cubicle	184
Spec Desks	136, 137	The Dreamer	156	Locker	185
- Accesories	138,139	Bookcases: Modular		Open Open Tote	184 185
Display: Book Trucks		Shelving, Curved &		Open tote	100
Book Truck	141	Mobile		Storage: Closed	
Highrise	142	11-Series	160, 166	Storage Storage	
Qubie	142	21-Series	160, 164	Cupboard	186
Steel Display Book Truck	141	31-Series	160, 168	Drawer	186
Wood Display Book Truck	141	91-Series	172		
	1 11	Drift	161	Wardrobe	187
Display: Browser & Bins		Drift Concave	174	Ctaraga, Carabination	
Boardwalk	142	Drift Convex	174	Storage: Combination	
Cubby	143	Drift Learning Curve	178	Storage	188
Binny	143	Drift Picture Book	176	Cupboard & Open	
Browser	143	Drift Straight	175	Cupboard & Lateral Drawer	188
Display: Towers &		Drift Straight Picture Book	176	Cupboard & Tote	189
Presentation		Drift Tote Storage	178		
Bookstore	145	Mobile Roundhouse	173	Storage: Collaborative	
Cake Display	146	Roundhouse	161	Storage	
Cascade	145	Shelving Options	171	Ewall	190, 191
Center Stage	146	Transition Track Mounted Shelving	161	Ot T-t 0	
Magazine Display	147	Transition track Workload Orlowing	101	Storage: Totes & Receptacles	
Magazine Rack	147				193
Naper	145	Storago: Drift Storago		Oscar	
Octagonal	146	Storage: Drift Storage Solutions		Toto Totes	192
Pinwheel	144	Combination	179		
Showcase	144				
Spotlight	147	Floating Classroom	180		
Triad	144	ldeaboard	181		
D'analan Mall Daguela		Open	179		
Display: Wall Boards		Tote Storage	178		
Lego® Wall	149			HNOLOGIES LLC., UNLESS OTHERWISE COVER E GUARANTEED AGAINST DEFECTIVE MATERIA	
Markeboard 149		WORKMANSHIP FOR A PERIOD OF FIVE (5	5) YEARS FROM THE	E GUARANTEED AGAINST DEFECTIVE MATERIA E DATE OF PURCHASE. MEDIATECHNOLOGIES EN INSTALLED INCORRECTLY, EXPOSED TO HIG	LLC DOES NO
Slatwall 148		MOISTURE AND EXTREME TEMPERATURE	S FOR LONG PERIO	ODS, EXCESSIVE LOADS, MISUSE, ABUSE OR V EPAIR OR REPLACE, AT OUR DISCRETION, ANY	VAS NOT
Tackboard	148			ER'S SOLE AND EXCLUSIVE REMEDY AGAINST	

A PRODUCT SPECIFIC GUARANTEE AND OR WARRANTY, ARE GUARANTEED AGAINST DEFECTIVE MATERIAL AND WORKMANSHIP FOR A PERIOD OF FIVE (6) YEARS FROM THE DATE OF PURCHASE. MEDIATECHNOLOGIES LLC DOES NOT WARRANTY ANY PRODUCT OR HARDWARE WHICH HAS BEEN INSTALLED INCORRECTLY, EXPOSED TO HIGH HUMIDITY, MOISTURE AND EXTREME TEMPERATURES FOR LONG PERIODS, EXCESSIVE LOADS, MISUSE, ABUSE OR WAS NOT MANUFACTURED BY MEDIATECHNOLOGIES LLC. WE WILL REPAIR OR REPLACE, AT OUR DISCRETION, ANY DEFECTIVE ITEM WITHOUT COST TO OUR CUSTOMER. THIS IS CUSTOMER'S SOLE AND EXCLUSIVE REMEDY AGAINST US. NO DELAY IN SHIPMENT OR DELIVERY SHALL GIVE RISE TO ANY LIABILITY FOR DAMAGES WHATSOEVER. WE ARE NOT LIABLE FOR DEFECTS CAUSED BY CUSTOMER OR ANY THIRD PARTY, CUSTOMER IS NOT AUTHORIZED TO MAKE ANY REPAIRS WHATSOEVER OR TO DEDUCT ANY AMOUNT FROM THE PURCHASE PRICE. IN NO EVENT SHALL OUR LIABILITY UNDER THIS WARRANTY EXCEED THE PURCHASE PRICE. IN NO EVENT SHALL WE BE LIABLE FOR INCIDENTAL, SPECIAL OR CONSEQUENTIAL DAMAGES. WE DISCLAIM ALL OTHER WARRANTIES, EXPRESS OR IMPLIED, AS TO ANY MATTER WHATSOEVER, INCLUDING WITHOUT LIMITATION, QUALITY, DESIGN, PERFORMANCE, SPECIFICATIONS, SAMPLES, CONDITION, MERCHANTABILITY AND FITNESS FOR ANY PARTICULAR PURPOSE. NO ACTION MAY BE COMMENCED FOR BREACH OF THIS WARRANTY MORE THAN SIX MONTHS AFTER THE CAUSE OF ACTION ACCRUES AND ANY SUCH ACTION MAY ONLY BE BROUGHT IN THE COUNTY OF OCEANA, STATE OF MICHIGAN.

