

1

# 21-Series Construction Shelving - Bookmark & Design Lines

#### General Specifications - w Shelving

**End/Intermediate Panels:** All end panels are detailed by product line and are described individually in the "End Panels for Steel Shelving" section of this specification book. All intermediate panels are un-detailed 1" hardwood plywood core with premium grade "A" oak veneer on both faces; exposed edges are banded with 1/8" solid red oak with edges and corners radiused 1/8". All panels permit shelf adjustment on 32mm increments. Intermediate panels are machined on both faces. Threaded 5/16-18 metal inserts are embedded into the top and the bottom of the starter panels to facilitate attachment of the cornice top and toe assembly. Intermediate panels are machined for through bolts.

Note: initial units are specified according to product line; adder units for all wood modular shelving product lines are specified as series 21 and use the same un-detailed intermediate panel.

**Cornice Top:** The cornice top panel is 3/4" thick oak veneer core with select oak veneer face. The front edge is banded with 1/8" solid red oak. The cornice rail is 1" x 2-1/4" and is inset 1/8" from the front edge. The cornice top is attached with16 gauge steel 'Z' brackets. Laminate tops are also available. Contact the factory for more details.

**Backs:** Backs are 1/4" thick MDF. They are standard with all 21-Series (Bookmark & Design Lines) bookcase units.

**Toe Assembly:** The toe assembly is a 4" high box frame constructed of 1" thick hardwood plywood. The toe assembly is bolted to the end and intermediate panels using 5/16" - 18 machine bolts.

**Mobile Toe Assembly:** A steel chassis is fit to the inside of the toe assembly. Casters are bolted to the chassis with 1/4" -20 bolts and nylon insert lock nuts and the entire assembly is attached to the end panel with 5/16" -18 machine bolts. The steel chassis provides formed flanges under the toe and end panels for extra support. The casters are 2" diameter, nonlocking. The mobile bookcase sits 1/2" off the floor.

**Base Shelf:** The base shelf is 3/4" thick engineered wood with select oak veneer face and 1/8" solid red oak front band. It is supported on all four edges by the toe assembly and attached with two screws.

**Fixed Shelves:** Shelving units 60" and taller use fixed shelves at either end of a run. Mobile units also receive fixed shelves. They are similar to adjustable shelves with standard shelf pins replaced by fixed shelf pins that screw into the standard side panel line holes. Fixed shelves are adjustable.

**Adjustable Shelves:** The adjustable shelves are 1" oak veneer core with premium grade "A" oak veneer; exposed edges are banded with 1/8" solid red oak with edges and corners radiused 1/8". They are bored in 4 locations on the underside to accept seismically rated shelf pins.

Magazine Display Shelf: The magazine display shelf is 3/4" thick engineered wood with select oak face. The front edge has a solid oak retaining rail. The magazine display shelf pivots on pins which mount between the end and intermediate panels allowing the user to lift the shelf and utilize the storage space behind. The pins are retained with a metal bracket and screws to prevent accidental removal.

**Picture Book Display Shelf:** The picture book display shelves are 3/4" thick glued up aspen hardwood with a 1-3/4" solid red oak front nosing. The back is 3/4" thick engineered wood with select oak veneer face and 1/8" solid red oak top band. The shelf and back are slotted approximately every 5" to accept wooden dividers. The back is attached to the base of the shelf using screws. They are bored in 4 locations on the underside to accept seismically rated shelf pins. Includes 3 dividers per shelf.

#### **Options**

**Optional Hardwood Shelves:** Optional hardwood shelves are 3/4" thick glued up aspen hardwood with a 1-3/4" solid red oak front nosing. They are bored in 4 locations on the underside to accept systemic rated shelf pins. Additional wood or steel adjustable shelves are available for any of the modular bookcases. See end of each bookcase product line section for part numbers. *To Specify: Remove "V" from part number (i.e. 21-4212).* 

**Optional Adjustable Steel Shelves:** 18 ga. steel shelves have a 1" deep triple bent edge and a 1" tall bookstop lip in the rear. Rear lip accepts optional sliding book support. Slots in the turned down side flanges allow the shelves to mount on 5mm adjustable shelf pins. Shelf pins have a collar that prevents them from being removed without first removing the shelf. Nominal 10" and 12" deep shelving uses 9" or 11" deep shelves respectively. Shelves are finished with a durable powder coat. Standard powder coat color is black unless otherwise specified. **To Specify: Add "SB" to part number (i.e. SB21-4212).** 

**Optional Continuous Canopy Tops:** Optional common tops are 1-1/4" thick three ply construction, with a .050" laminate face, engineered wood core and a phenolic backer sheet. The common top is banded on all exposed sides with 1/8" solid red oak. Top is replaced with Box Frame. *To specify add the suffix "-CT"* 

**Please Specify:** Product Number / Finish / Back Panel / Enclose Layout

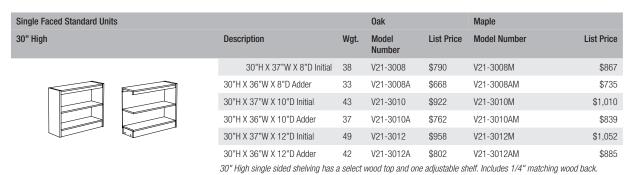
\*All pricing shown is for oak veneer.
Use of Maple or other species may incur an upcharge.

\*leveling glides are optional. We pre-dill hole locations in all end and intermediate panels to accept leveling glides as a standard manufacturing procedure. If leveling glides are required, you must order the glides separately.

# Bookmark Standard Bookcases

# Shelving





36" High	Description	Wgt.	Model Number	List Price	Model Number	List Price
$\rightarrow$	36"H X 37"W X 8"D Initial	43	V21-3608	\$899	V21-3608M	\$990
	36"H X 36"W X 8"D Adder	37	V21-3608A	\$762	V21-3608AM	\$839
	36"H X 37"W X 10"D Initial	49	V21-3610	\$1,052	V21-3610M	\$1,157
	36"H X 36"W X 10"D Adder	42	V21-3610A	\$868	V21-3610AM	\$956
	36"H X 37"W X 12"D Initial	56	V21-3612	\$1,102	V21-3612M	\$1,366
	36"H X 36"W X 12"D Adder	48	V21-3612A	\$913	V21-3612AM	\$1,127

36" High single sided shelving has a select wood top and one adjustable shelf. Includes 1/4" matching wood back.

42" High	Description	Wgt.	Model Number	List Price	Model Number	List Price
	42"H X 37"W X 8"D Initial	47	V21-4208	\$1,010	V21-4208M	\$1,113
	42"H X 36"W X 8"D Adder	41	V21-4208A	\$855	V21-4208AM	\$939
	42"H X 37"W X 10"D Initial	55	V21-4210	\$1,182	V21-4210M	\$1,298
	42"H X 36"W X 10"D Adder	47	V21-4210A	\$973	V21-4210AM	\$1,071
	42"H X 37"W X 12"D Initial	62	V21-4212	\$1,244	V21-4212M	\$1,366
	42"H X 36"W X 12"D Adder	53	V21-4212A	\$1,023	V21-4212AM	\$1,127
	42"H X 37"W X 16"D Initial	77	V21-4216-SF	\$1,303	V21-4216M-SF	\$1,432
	42"H X 36"W X 16"D Adder	64	V21-4216A-	\$1,079	V21-4216AM-SF	\$1,189
	42" High single sided shelving has	a wood i	top and two adjus	table shelves.	Includes 1/4" matching wood back	k.

	3 - 3		,		3	
48" High	Description	Wgt.	Model Number	List Price	Model Number	List Price
	48"H X 37"W X 8"D Initial	50	V21-4808	\$1,060	V21-4808M	\$1,167
	48"H X 36"W X 8"D Adder	43	V21-4808A	\$894	V21-4808AM	\$986
	48"H X 37"W X 10"D Initial	59	V21-4810	\$1,235	V21-4810M	\$1,358
	48"H X 36"W X 10"D Adder	49	V21-4810A	\$1,020	V21-4810AM	\$1,124
	48"H X 37"W X 12"D Initial	66	V21-4812	\$1,303	V21-4812M	\$1,432
	48"H X 36"W X 12"D Adder	56	V21-4812A	\$1,079	V21-4812AM	\$1,189
	48"H X 37"W X 16"D Initial	82	V21-4816-SF	\$1,372	V21-4816M-SF	\$1,508
	48"H X 36"W X 16"D Adder	67	V21-4816A-	\$1,136	V21-4816AM-SF	\$1,247

48" High single sided shelving has a wood top and two adjustable shelves. Includes 1/4" matching wood back.

 $<sup>^{\</sup>star}$  Steel shelves may be specified for most wood bookcases. Replace "V" in the model with "SB" (i.e. SB21-4220).



60" High single sided shelving has a wood top and three adjustable shelves. Includes 1/4" matching wood back.

72" High	Description	Wgt.	Model Number	List Price	Model Number	List Price
	72"H X 37"W X 8"D Initial	72	V21-7208	\$1,708	V21-7208M	\$1,879
	72"H X 36"W X 8"D Adder	59	V21-7208A	\$1,358	V21-7208AM	\$1,495
	72"H X 37"W X 10"D Initial	84	V21-7210	\$1,853	V21-7210M	\$2,036
	72"H X 36"W X 10"D Adder	68	V21-7210A	\$1,495	V21-7210AM	\$1,644
	72"H X 37"W X 12"D Initial	97	V21-7212	\$1,970	V21-7212M	\$2,169
	72"H X 36"W X 12"D Adder	78	V21-7212A	\$1,594	V21-7212AM	\$1,751
	72"H X 37"W X 16"D Initial	121	V21-7216-SF	\$2,089	V21-7216M-SF	\$2,294
	72"H X 36"W X 16"D Adder	95	V21-7216A- SF	\$1,690	V21-7216AM-SF	\$1,858

72" High single sided shelving has a wood top and four adjustable shelves. Includes 1/4" matching wood back.

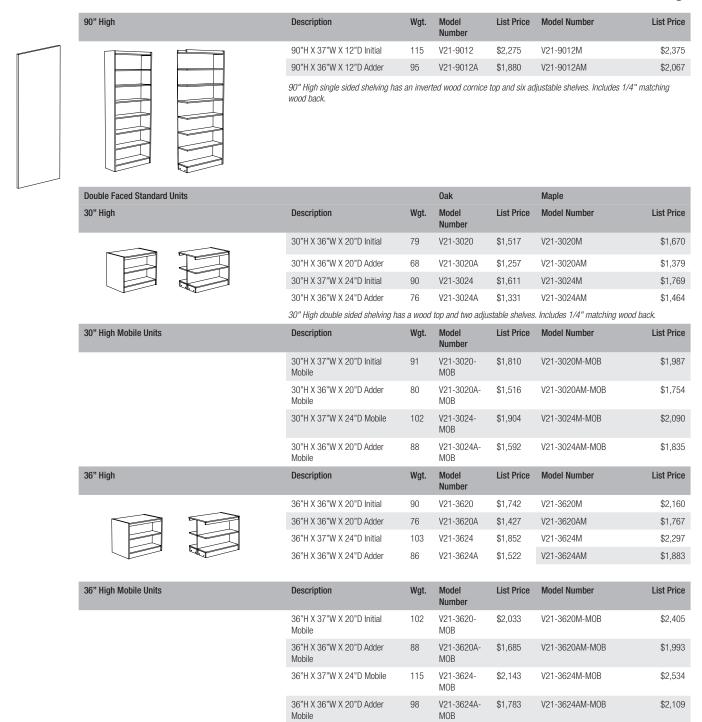
84" High	Description	Wgt.	Model Number	List Price	Model Number	List Price
	84"H X 37"W X 8"D Initial	79	V21-8408	\$1,825	V21-8408M	\$2,006
	84"H X 36"W X 8"D Adder	66	V21-8408A	\$1,476	V21-8408AM	\$1,620
	84"H X 37"W X 10"D Initial	92	V21-8410	\$1,980	V21-8410M	\$2,177
	84"H X 36"W X 10"D Adder	76	V21-8410A	\$1,620	V21-8410AM	\$1,782
	84"H X 37"W X 12"D Initial	106	V21-8412	\$2,109	V21-8412M	\$2,318
	84"H X 36"W X 12"D Adder	87	V21-8412A	\$1,727	V21-8412AM	\$1,902
	84"H X 37"W X 16"D Initial	133	V21-8416-SF	\$2,235	V21-8416M-SF	\$2,456
	84"H X 36"W X 16"D Adder	107	V21-8416A- SF	\$1,838	V21-8416AM-SF	\$2,023

84" High single sided shelving has an inverted wood cornice top and five adjustable shelves. Includes 1/4" matching wood back.

 $<sup>^{\</sup>star}$  Steel shelves may be specified for most wood bookcases. Replace "V" in the model with "SB" (i.e. SB21-4220).

# Bookmark Standard Bookcases

### **Shelving**




<sup>36&</sup>quot; High double sided shelving has a wood top and two adjustable shelves. Includes 1/4" matching wood back.

5

<sup>\*</sup> Steel shelves may be specified for most wood bookcases. Replace "V" in the model with "SB" (i.e. SB21-4220).

# Bookmark Picture Book Bookcases

### Shelving



42" High	Description	Wgt.	Model Number	List Price	Model Number	List Price
	42"H X 37"W X 20"D Initial	100	V21-4220	\$1,964	V21-4220M	\$2,162
	42"H X 36"W X 20"D Adder	84	V21-4220A	\$1,598	V21-4220AM	\$1,758
	42"H X 37"W X 24"D Initial	115	V21-4224	\$2,090	V21-4224M	\$2,297
	42"H X 36"W X 24"D Adder	96	V21-4224A	\$1,714	V21-4224AM	\$1,883
	12" High double sided shelving has	a wood t	on and four adjus	tahla chalvac	Includes 1 // matching wood hack	,

42" High Mobile Units	Description	Wgt.	Model Number	List Price	Model Number	List Price
	42"H X 37"W X 20"D Initial Mobile	112	V21-4220- MOB	\$2,256	V21-4220M-MOB	\$2,485
	42"H X 36"W X 20"D Adder Mobile	96	V21-4220A- MOB	\$1,857	V21-4220AM-MOB	\$2,128
	42"H X 37"W X 24"D Initial Mobile	127	V21-4224- MOB	\$2,383	V21-4224M-MOB	\$2,629
	42"H X 36"W X 24"D Adder Mobile	108	V21-4224A- MOB	\$1,970	V21-4224AM-MOB	\$2,253
48" High	Description	Wgt.	Model Number	List Price	Model Number	List Price



48"H X 37"W X 20"D Initial V21-4820 \$2,066 V21-4820M \$2,271 48"H X 36"W X 20"D Adder \$1,677 \$1,843 V21-4820A V21-4820AM 48"H X 37"W X 24"D Initial \$2,197 V21-4824M \$2,413 121 V21-4824 48"H X 36"W X 24"D Adder \$1,798 \$1,980 99 V21-4824A V21-4824AM 48" High double sided shelving has a wood top, one adjustable picture book shelf and one base picture book shelf per side. Includes 1/4" matching wood back.

48" High Mobile Units	Description	Wgt.	Model Number	List Price	Model Number	List Price
	48"H X 37"W X 20"D Initial Mobile	117	V21-4820- MOB	\$2,373	V21-4820M-M0B	\$2,606
	48"H X 36"W X 20"D Adder Mobile	98	V21-4820A- MOB	\$1,936	V21-4820AM-MOB	\$2,137
	48"H X 37"W X 24"D Initial Mobile	133	V21-4824- MOB	\$2,504	V21-4824M-MOB	\$2,754
	48"H X 36"W X 24"D Adder Mobile	111	V21-4824A- MOB	\$2,060	V21-4824AM-MOB	\$2,200
60" High	Description	Wgt.	Model Number	List Price	Model Number	List Price
	60"H X 37"W X 20"D Initial	125	V21-6020	\$2,683	V21-6020M	\$2,947
	60"H X 36"W X 20"D Adder	102	V21-6020A	\$2,224	V21-6020AM	\$2,445
	60"H X 37"W X 24"D Initial	144	V21-6024	\$2,878	V21-6024M	\$3,164
	60"H X 36"W X 24"D Adder	117	V21-6024A	\$2,390	V21-6024AM	\$2,631



<sup>60&</sup>quot; High double sided shelving has a wood top and six adjustable shelves. Includes 1/4" matching wood back.

<sup>\*</sup> Steel shelves may be specified for most wood bookcases. Replace "V" in the model with "SB" (i.e. SB21-4220).

72" High	Description	Wgt.	Model Number	List Price	Model Number	List Price
	72"H X 37"W X 20"D Initial	151	V21-7220	\$3,196	V21-7220M	\$3,510
	72"H X 36"W X 20"D Adder	119	V21-7220A	\$2,526	V21-7220AM	\$2,777
	72"H X 37"W X 24"D Initial	176	V21-7224	\$3,413	V21-7224M	\$3,755
	72"H X 36"W X 24"D Adder	138	V21-7224A	\$2,724	V21-7224AM	\$2,996
	72" High double sided shelving	has a wood	d top and eight a	djustable shelv	es. Includes 1/4" matching	wood back.
84" High	Description	Wgt.	Model	List Price	Model Number	List Price



Description	Wgt.	Model Number	List Price	Model Number	List Price
84"H X 37"W X 20"D Initial	167	V21-8420	\$3,447	V21-8420M	\$3,787
84"H X 36"W X 20"D Adder	135	V21-8420A	\$2,778	V21-8420AM	\$3,055
84"H X 37"W X 24"D Initial	194	V21-8424	\$3,684	V21-8424M	\$4,052
84"H X 36"W X 24"D Adder	156	V21-8424A	\$2,994	V21-8424AM	\$3,293

84" High double sided shelving has an inverted wood cornice top and ten adjustable shelves. Includes 1/4" matching wood back.



Description	wgt.	Number	LIST Price	Model Number	LIST Price
90"H X 37"W X 24"D Initial	212	21-9024	\$3,932	21-9024M	\$4,239
90"H X 36"W X 24"D Adder	172	21-9024A	\$3,209	21-9024AM	\$3,459

90" High double sided shelving has an inverted wood cornice top and twelve adjustable shelves. Includes 1/4" matching wood back.

Single Faced Picture Book Units			0ak		Maple	
42" High	Description	Wgt.	Model Number	List Price	Model Number	List Price
	42"H X 37"W X 12"D Initial	72	V21-4212P	\$1,431	V21-4212PM	\$1,573
	42"H X 36"W X 12"D Adder	63	V21-4212PA	\$1,219	V21-4212PAM	\$1,340
	42" High double sided shelving ha	s a wood	ton one adjustah	le nicture book	shelf and one	



48" High	Description	Wgt.	Model Number	List Price	Model Number	List Price
	48"H X 37"W X 12"D Initial	75	V21-4812P	\$1,496	V21-4812PM	\$1,646
	48"H X 36"W X 12"D Adder	64	V21-4812PA	\$1,273	V21-4812PAM	\$1,400

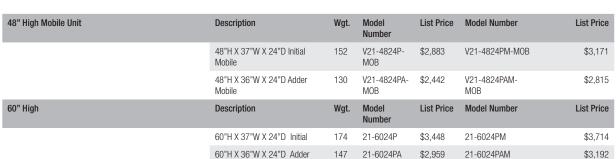


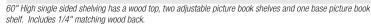
Double Faced Picture Book Units			0ak		Maple	
42" High	Description	Wgt.	Model Number	List Price	Model Number	List Price
	42"H X 37"W X 24"D Initial	134	V21-4224P	\$2,469	V21-4224PM	\$2,717
	42"H X 36"W X 24"D Adder	115	V21-4224PA	\$2,092	V21-4224PAM	\$2,197
	42" High single sided shelving has a wood top, one adjustable picture book shelf and one base picture book shelf					

Includes 1/4" matching wood back.

Includes 1/4" matching wood back.

42" High Mobile Unit	Description	Wgt.	Model Number	List Price	Model Number	List Price
	42"H X 37"W X 24"D Initial Mobile	146	V21-4224P- MOB	\$2,882	V21-4224PM-MOB	\$3,168
	42"H X 36"W X 24"D Adder Mobile	127	V21-4224PA- MOB	\$2,351	V21-4224PAM- MOB	\$2,866
48" High	Description	Wgt.	Model Number	List Price	Model Number	List Price
	48"H X 37"W X 24"D Initial	140	V21-4824P	\$2,573	V21-4824PM	\$2,833
	48"H X 36"W X 24"D Adder	118	V21-4824PA	\$2,180	V21-4824PAM	\$2,397
	48" High single sided shelving has a wood top, one adjustable picture book shelf and one base picture book shelf.					







Standard Individual Adj	ustable Shelves			
Wood Bookcase	Model Number	Description	Wgt.	List Price
	V21-08SH-S	8"D X 34-15/16"W Veneer Core Wood Bookcase Shelf	6	\$123
	V21-10SH-S	10"D X 34-15/16"W Veneer Core Wood Bookcase Shelf	7	\$131
	V21-12SH-S	12"D X 34-15/16"W Veneer Core Wood Bookcase Shelf	8	\$139
	V21-16SH-S	16"D X 34-15/16"W Veneer Core Wood Bookcase Shelf	11	\$154
Steel Bookcase	Model Number	Description	Wgt.	List Price
	SB321-08SH	8"D X 34-15/16"W Flat Steel Bookcase Shelf	7	\$138
	SB321-10SH	10"D X 34-15/16"W Flat Steel Bookcase Shelf	9	\$138
	SB321-12SH	12"D X 34-15/16"W Flat Steel Bookcase Shelf	10	\$150
Magazine Display	Model Number	Description	Wgt.	List Price
	S21-12SH-MAG	Standard Steel Pivoting Magazine Shelf	11	\$204
Picture Book	Model Number	Description	Wgt.	List Price
	V21-12SH-PB	Standard Wood Picture Book Shelf	15	\$267
	S321-12SH-PB	Standard Steel Picture Book Shelf	16	\$252
	V11-12SH-PB-DIV	Standard Wood Picture Book Divider	0.5	\$27
	S321-12SH-PB-DIV	Standard Steel Picture Book Divider	0.5	\$27
Browswer Bins	Model Number	Description	Wgt.	List Price
	S321-12SH-BB	12" 31, 21, 11 Series Steel Browswer Bins shelf		\$292
Sliding Book Support	Model Number	Description	Wgt.	List Price
	21-BS10	10"L x 4:H Sliding Book Support for standard steel shelves	0.5	\$39
		Set Up Charges and Upcharges for I	Non-Standard and	Custom Finishes
Model Number	Description			List Price
Group 2 Powder Coat	Set up charge, per color, per	r order, for Group 2 Powder Coat		\$329
Non-Standard PVC	Upcharge, per color, per orde	er, for non-standard PVC		\$911
Custom Finish	Upcharge for custom stain fi	inish		\$640
Non-Standard Stain	Upcharge for non-standard	stains already matched		\$283
Sprayon Finish	Upcharge, per color, per orde	er, for Sprayon finish		\$329
				Leveling Glide Kits
Model Number [	Description		Wgt.	List Price
31-LK L	eveling glide kit/panel			\$16

<sup>\*</sup> Order 1 Kit for an adder, 2 Kits for a starter